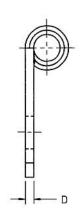
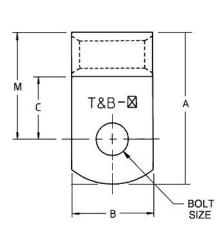
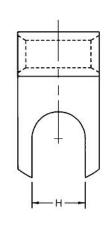


## **Sta-Kon**<sup>•</sup>









			I						1	
CAT. NO.	PKG QTY.	BOLT SIZE	A (NOM.)	B (MAX.)	C (NOM.)	D (NOM.)	M (NOM.)	H (MIN.)	WIRE RANGE	HAND TOOL
AB14-6A	100	#6	.55	.310	.220	.032	.39	-	22-14 AWG	ERG 4004
AB51	1,000									
AB14-8A	100	#8	.55	.310	.220	.032	.39	_		
AB52	1,000									
AB14-10A	100	#10	.55	.310	.220	.032	.39	-		
AB53	1,000									
C10-6A	_	#6	.66	.310	.250	.040	.48		12-10 AWG	
C51	500									
C10-8A	50	#8	.66	.310	.250	.040	.48			
C52	500									
C10-10A	50	#10	.66	.310	.250	.040	.48	-		
C53	500	#10								
_	_		.66	.310	.250	.040	.48	.195		
C53F	500	_								

☐ MATERIAL: HIGH CONDUCTIVITY COPPER☐ FINISH: ELECTRO TIN-PLATE

☐ BRAZED SEAM JOINT

GENERAL NOTES				Thomas@Betts					
ALL DIMENSIONS ARE FOR     REFERENCE ONLY.      DIMENSIONS IN PRACKETS LI	www.tnb.com A Member of the ABB Group								
DIMENSIONS IN BRACKETS []     ARE IN METRIC UNITS.	DESCRIPTION: STA-KON	STA-KON TERMINAL, FLAG STYLE							
REVISIONS	NON-INSULATED								
** SEE ERN ( **** )	NON-INSULATED								
FOR APPROVAL SIGNATURES	ORIGINAL PROJECT NO / ( ERN NO )	SHEET NO:	REV. NO:	DRAWING NO:					
& RELEASE DATE. PROJECT NO: ****	TM400023 / ( 2016076 )	1 OF 1	_	WSD-001360					