

KPTD-3216LVQBC-D

3.2 x 1.6 mm SMD Chip LED Lamp



DESCRIPTIONS

- The Blue source color devices are made with InGaN Light Emitting Diode
- · Electrostatic discharge and power surge could damage the LEDs
- · It is recommended to use a wrist band or anti-electrostatic glove when handling the LEDs
- · All devices, equipments and machineries must be electrically grounded

FEATURES

- 3.2 mm x 1.6 mm SMD LED, 1.8 mm thickness
- Low power consumption
- · Ideal for backlight and indicator
- Package: 2000 pcs / reel
- Moisture sensitivity level: 3
- · RoHS compliant

APPLICATIONS

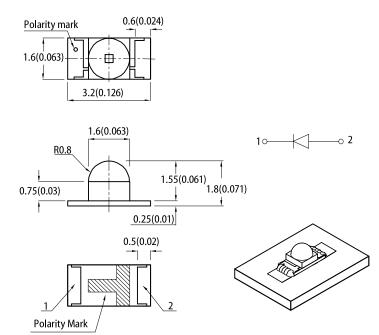
- Backlight
- Status indicator
- · Home and smart appliances
- · Wearable and portable devices
- · Healthcare applications

ATTENTION

Observe precautions for handling electrostatic discharge sensitive devices

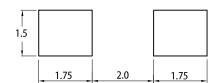


PACKAGE DIMENSIONS



RECOMMENDED SOLDERING PATTERN

(units : mm; tolerance : ± 0.1)



Notes

1. All dimensions are in millimeters (inches)

Tolerance is ±0.2(0.008") unless otherwise noted.
 The specifications, characteristics and technical data described in the datasheet are subject to

change without prior notice. 4. The device has a single mounting surface. The device must be mounted according to the specifications.

SELECTION GUIDE

| Part Number | Emitting Color (Material) | Lens Type | lv (mcd) @ 2mA ^[2] | | Viewing Angle ^[1] | |
|------------------|------------------------------|-------------|-------------------------------|------|------------------------------|--|
| Fait Number | | | Min. | Тур. | 201/2 | |
| KPTD-3216LVQBC-D | Blue (InGaN) | Water Clear | 40 | 100 | 30° | |

Notes

41/2 is the angle from optical centerline where the luminous intensity is 1/2 of the optical peak value.
 2. Luminous intensity / luminous flux: +/-15%.
 3. Luminous intensity value is traceable to CIE127-2007 standards.

Kingbright

ELECTRICAL / OPTICAL CHARACTERISTICS at T_A=25°C

| Parameter | Querra ha a l | | Value | | | |
|---|--------------------------------|----------------|-------|------|------|-------|
| Parameter | Symbol | Emitting Color | Min. | Тур. | Max. | Unit |
| Wavelength at Peak Emission I_F = 2mA | λ_{peak} | Blue | - | 460 | - | nm |
| Dominant Wavelength I _F = 2mA | λ_{dom} ^[1] | Blue | - | 465 | - | nm |
| Spectral Bandwidth at 50% Φ REL MAX I _F = 2mA | Δλ | Blue | - | 25 | - | nm |
| Capacitance | С | Blue | - | 100 | - | pF |
| Forward Voltage $I_F = 2mA$ | V _F ^[2] | Blue | 2.2 | 2.65 | 3.1 | V |
| Reverse Current (V _R = 5V) | I _R | Blue | - | - | 50 | uA |
| Temperature Coefficient of λ_{peak} I_F = 2mA, -10°C $\leq T \leq 85^\circ C$ | TC_{\lambdapeak} | Blue | - | 0.04 | - | nm/°C |
| Temperature Coefficient of λ_{dom} I_F = 2mA, -10°C $\leq T \leq 85^\circ C$ | TC _{λdom} | Blue | - | 0.03 | - | nm/°C |
| Temperature Coefficient of V_F I _F = 2mA, -10°C \leq T \leq 85°C | TCv | Blue | - | -2.9 | - | mV/°C |

Notes:

The dominant wavelength (λd) above is the setup value of the sorting machine. (Tolerance λd : ±1nm.)
 Forward voltage: ±0.1V.
 Wavelength value is traceable to CIE127-2007 standards.
 Excess driving current and / or operating temperature higher than recommended conditions may result in severe light degradation or premature failure.

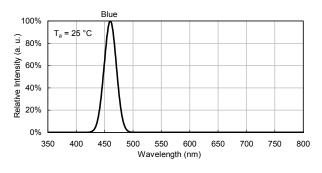
ABSOLUTE MAXIMUM RATINGS at T_A=25°C

| Parameter | Symbol | Value | Unit |
|--|-----------------------------------|------------|------|
| Power Dissipation | P _D | 120 | mW |
| Reverse Voltage | V _R | 5 | V |
| Junction Temperature | Tj | 115 | °C |
| Operating Temperature | T _{op} | -40 to +85 | °C |
| Storage Temperature | T _{stg} | -40 to +85 | °C |
| DC Forward Current | ١ _F | 30 | mA |
| Peak Forward Current | I _{FM} ^[1] | 150 | mA |
| Electrostatic Discharge Threshold (HBM) | - | 250 | V |
| Thermal Resistance (Junction / Ambient) | R _{th JA} ^[2] | 585 | °C/W |
| Thermal Resistance (Junction / Solder point) | R _{th JS} ^[2] | 450 | °C/W |

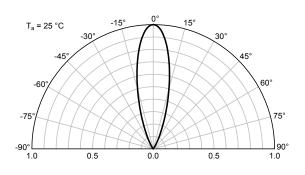
Kingbright

TECHNICAL DATA

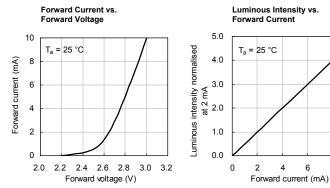
RELATIVE INTENSITY vs. WAVELENGTH

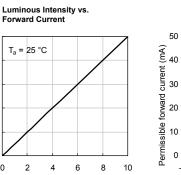


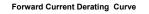
SPATIAL DISTRIBUTION

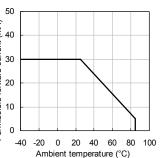


BLUE

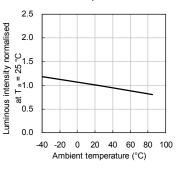




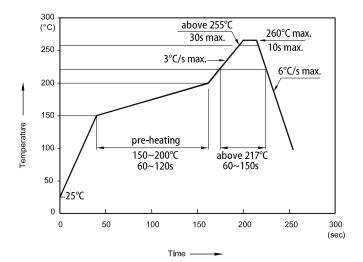




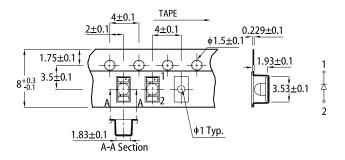
Luminous Intensity vs. Ambient Temperature



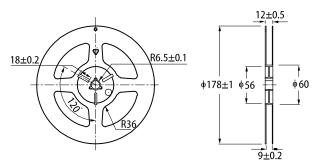
REFLOW SOLDERING PROFILE for LEAD-FREE SMD PROCESS



TAPE SPECIFICATIONS (units : mm)



REEL DIMENSION (units : mm)



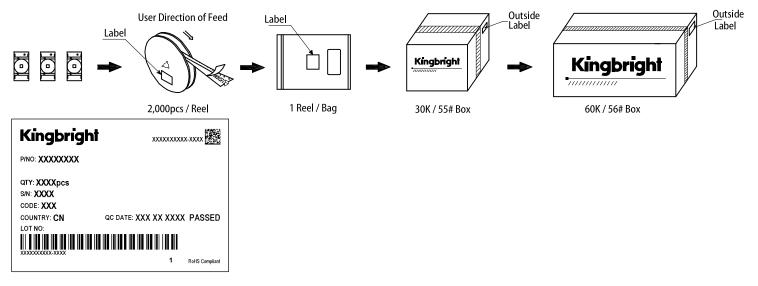
Notes

- 1. Don't cause stress to the LEDs while it is exposed to high temperature.
- The maximum number of reflow soldering passes is 2 times.
 Reflow soldering is recommended. Other soldering methods are not recommended as they might
- cause damage to the product.

Kingbright

KPTD-3216LVOBC-D

PACKING & LABEL SPECIFICATIONS



PRECAUTIONARY NOTES

- 1.
- The information included in this document reflects representative usage scenarios and is intended for technical reference only. The part number, type, and specifications mentioned in this document are subject to future change and improvement without notice. Before production usage customer should refer to the latest datasheet for the updated specifications.
- When using the products referenced in this document, please make sure the product is being operated within the environmental and electrical limits specified in the datasheet. If customer usage exceeds the specified limits, Kingbright will not be responsible for any subsequent issues. The information in this document applies to typical usage in consumer electronics applications. If customer's application has special reliability requirements or have life-threatening 3.
- 4. liabilities, such as automotive or medical usage, please consult with Kingbright representative for further assistance. The contents and information of this document may not be reproduced or re-transmitted without permission by Kingbright.
- 5. 6.
- All design applications should refer to Kingbright application notes available at http://w