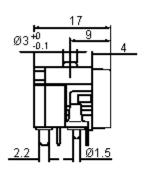
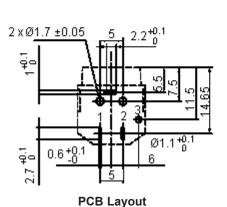


PART NO.

2MJ-0401A110

REVISIONS								
ECN #	REV	DESCRIPTION	DRAWN	DATE	CHECKD	DATE	APPRVD	DATE
-	Α	RELEASED	SID	03/6/11	VEE	03/6/11		17/6/11

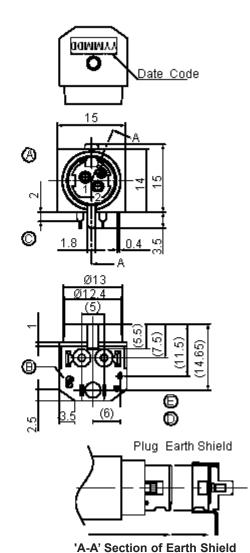




(Solder Side)

Tolerance: ±0.05

Dimensions : Millimetres



Specifications:

Solder heat resistance : Wave soldering 260°C 10 s

For wave soldering lead-free process

Printed data code "YYMMDD" on top of connector

Data Code



Specification Table

No.	Description	Material	Plating and Colour	
Α	Body	PBT +15% GF	Black Colour	
В	Cover	1 1 1 1 1 1 3 % GI		
С	Earth Shield	C2680-H, T = 0.4 mm	Nickel Plating	
D	Contact Terminal	C5191-H, T = 0.3 mm	Silver Plating	
Е	Contact Terrillia	C5191-H 0.2T	Sliver Flatting	

Part Number Table

DRAWING TITLE:

SCALE: NTS

Description	Part Number		
Jack, DC Power, PCB, R/A, 3 Pole	2MJ-0401A110		

http://www.element14.com

http://www.farnell.com

http://www.newark.com

SHEET: 1 OF

Important Notice: This data sheet and its contents (the "Information") belong to the members of the Premier Farnell group of companies (the "Group") or are licensed to it. No licence is granted for the use of it other than for information purposes in connection with the products to which it relates. No licence of any intellectual property rights is granted. The Information is subject to change without notice and replaces all data sheets previously supplied. The Information supplied is believed to be accurate but the Group assumes no responsibility for its accuracy or completeness, any error in or omission from it or for any use made of it. Users of this data sheet should check for themselves the Information and the suitability of the products for their purpose and not make any assumptions based on information included or omitted. Liability for loss or damage resulting from any reliance on the Information or use of it (including liability resulting from negligence or where the Group was aware of the possibility of such loss or damage arising) is excluded. This will not operate to limit or restrict the Group's liability for death or personal injury resulting from its negligence. Milkeromy is the registered trademark of the Group. © Premier Farnell plz 2011.

TOLERANCES:

UNLESS OTHERWISE SPECIFIED, DIMENSIONS ARE FOR REFERENCE PURPOSES ONLY.

DRAWN BY:	DATE:
SID	03/06/11
CHECKED BY:	DATE:
VEE	03/06/11
APPROVED BY:	DATE:
	17/06/11

DC Power Jack - PCB, R/A, 3 Pole						
SIZE	DWG NO.	144000000	ELECTRONIC FILE	REV		
Α		M10002666	1876290	Α		

U.O.M.: mm