

Tool Cases

- The advantages of Parat toolcases and toolbags include:
- flexible CP-7 push-in tool holder system
- ergonomically padded two-component handle
- barrel locks and safety latches: nothing can fall out of the bottom tray
- sturdy, moisture-proof tool boards made from Con-Pearl®
- ratchet hinges with stops hold the lid of your case in the required position.



2094.000-171

PARATOOL ROLLER CASE

WITH 4 CP7 TOOL HOLDERS AND INSIDE TRAY

Becomes mobile work-station with one handed operation

- Airworthy, high-strength Xenoy plastic shell
 40kg maximum load, plus the load on the trolley
- PARAT barrel locks
- Hard-wearing Con-Pearl® tool boards Telescopic handle

Includes:


- 2 tool boards with 4 CP-7 tool holding racks
- 1 inside tray with cover plate1 document compartment
- 1 PARATOOL shelf



Paratool Functions

- Classic tool case Roller case 1.
- 2.
- Trolley Mobile workstation 3. 4.







99.500-171

CARGO ROLLER CASE

THE KING-SIZE CASE WITH WHEELS

- Hard-wearing Con-Pearl® tool boards
 Air-worthy X-ABS plastic shell
- 40 kg maximum loadDouble aluminium frame
- Wide stable wheelbase
- · Large rubber coated wheels with internal bearings
- Cargo features unique CP-7 tool holder system
- Extra wide four-stage telescopic handle
- Includes:
- 2 tool boards with CP-7 tool holding racks 1 cover plate with CP-7 tool holding rack
- 1 bottom tray, 88mm deep with variable sub-divisions 1 document compartment in lid



	(mm)	(mm)	(mm)	(kg
99.500-171	470	210	355	6.6

489.500-171

CLASSIC ROLLER CASE

THE KING-SIZE CASE WITH WHEELS

- · Hard-wearing Con-Pearl® tool boards
- Air-worthy X-ABS plastic shell
- 40 kg maximum load

Double aluminium frame

- Wide stable wheelbase · Large rubber coated wheels with internal bearings
- Extra wide four-stage telescopic handle
- Includes:
- 2 tool boards with total of 35 push-in compartments
- 1 cover plate 15 push-in compartments
- 1 bottom tray, 88mm deep, with variable sub-divisions
- 1 document compartment



489.500-171 470 210 360 6.8		(mm)	(mm)	(mm)	(kg)
	489.500-171	470	210	360	6.8

18.500-581

TOP-LINE ROLLER TOOL CASE

WITH MIDDLE WALL

18.500-581

- Strengthened by aluminium edges
 Variable locks
- Semi-fold out front wall with 1 CP-7 tool holder
 Middle wall has 2 CP-7 tool holding racks
- Rear wall with 1 CP-7 tool holding rack
- · Built with sturdy embossed leather
- · Hard-wearing Con-Pearl® tool boards · Ergonomic handles with grip

44.500-581

TOP-LINE ROLLER CASE WITH DRAWERS

5 DRAWERS

- Fold out front wall
- Strengthened by aluminium edges
- Rear wall with 1 CP-7 tool holding rack
 Built with sturdy embossed leather
- Hard-wearing Con-Pearl® tool boards
- · Ergonomic handles with grip
- Portable carrying insert
- Compartments for small parts in bottom drawer
- Variable locks • 5 drawers









190

340

5.6

450

Tool Cases for Professionals

94.000-171

CARGO MOULDED TOOL CASE

THE MEDIUM SIZED CASE

- Air-worthy X-ABS plastic shell
 PARAT barrel locks with automatic safety latches
- 40kg maximum loadDouble interior frame of aluminium
- Hinges with ratchet and locking mechanism
- · Hard-wearing Con-Pearl® tool boards
- CP-7 tool holder system
- Includes • 2 tool boards and
- 1 cover plate with 4 CP-7 tool holding racks
 1 bottom tray, 58mm deep, with variable subdivisions
- 1 document compartment in lid



catno.	(mm)	(mm)	neight (mm)	(kg)
94.000-171	460	185	310	5.2

93.000-171

CARGO MOULDED TOOL CASE

CASE WITH DEEP BOTTOM TRAY

- Air-worthy X-ABS plastic shell
- PARAT barrel locks with automatic safety latches
- 40kg maximum load Double interior aluminium frame
- Hinges with ratchet and locking mechanism
- Hard-wearing Con-Pearl® tool boards CP-7 tool holder system
- Includes:
- 1 tool board and
- 1 cover plate with 3 CP-7 tool holding racks • 1 bottom tray, 88mm deep, with variable subdivisions
- 1 document compartment in lid



CARGO MOULDED TOOL CASE

- THE KING-SIZE CASE
- Air-worthy X-ABS plastic shell
 PARAT barrel locks with automatic safety latches
- 40kg maximum load Double interior aluminium frame
- Hinges with ratchet and locking mechanism
- · Hard-wearing Con-Pearl® tool boards
- CP-7 tool holder system
- Includes:
- 2 tool boards and
- 1 cover plate with 4 CP-7 tool holding racks
 1 bottom tray, 88mm deep, with variable subdivisions
- 1 document compartment in lid





- sturdy X-ABS or aluminium shells, airworthy
 ergonomic handles with grip recesses for easy carrying
 PARAT barrel locks with automatic safety latches 40 kg maximum load, double aluminium inside fra
- hinges with ratchet and locking • Infiges with ratchet and locking mechanism • integrated bottom studs to protect case • sturdy Con-Pearl® toolboards CP-7 tool holder system








Classic features at a glance:

- sturdy X-ABS or aluminium shells, airworthy 30 kg maximum load; double aluminium frame ergonomic handles with grip recesses for easy carrying
- PARAT barrel locks hinges with ratchet and locking mechanism • sturdy Con-Pearl® tool boards integrated bottom studs to protect case

481.000-171

CLASSIC MOULDED TOOL CASE

- THE CLASSICAL CASE
- Air-worthy X-ABS plastic shell
 PARAT barrel locks
- 30kg maximum load Double aluminium frame
- Hinges with ratchet and locking mechanism
- · Hard-wearing Con-Pearl® tool boards Includes:
- 2 tool boards with 35 push-in compartments total
 1 cover plate with 15 push-in compartments
- 1 bottom tray, 58mm deep, with variable subdivisions
- 1 document compartment in lid



catno.	length	width	height	weight
	(mm)	(mm)	(mm)	(kg)
481.000-171	460	190	310	5.1

488.000-171

CLASSIC MOULDED TOOL CASE

WITH DEEP BOTTOM TRAY

- Air-worthy X-ABS plastic shell
- PARAT barrel locks
- 30kg maximum load
- Double aluminium frame
- Hinges with ratchet and locking mechanism
- Hard-wearing Con-Pearl® tool boards
- Includes:
- 1 tool board with 25 push-in compartments
- 1 cover plate with 15 push-in compartments
 1 bottom tray, 88mm deep, with variable subdivisions
- 1 document compartment in lid



catno.	length	width	height	weight
	(mm)	(mm)	(mm)	(kg)
488.000-171	470	200	360	5.0

cat.-no.

93.000-171

lenath

(mm)

470

width

(mm)

205

height

(mm)

355

weight

(kg)

5.7






433.000-171

SILVER MOULDED TOOL CASE

THE STANDARD CASE

- Sturdy ABS plastic shell
 Integrated locks
- 20kg maximum load Aluminium frame
- Metal hinges and lid holders
 Sturdy Con-Pearl® tool boards
- Includes:
- 1 tool board with 25 push-in compartments 1 cover plate with 15 push-in compartments
- 1 bottom tray, 58mm deep, with variable subdivisions



30.000-581

TOP-LINE TOOL CASE

COMPACT SHOULDER BAG Built with sturdy embossed leather Reinforced edges
 Sturdy Con-Pearl® interior fittings •17 push-in compartments • Ergonomic handles Adjustable carrying strap
 Quick action locks cat.-no. length width heiaht ight

	(mm)	(mm)	(mm)	(kg
30.000-581	220	140	250	1.3

16.000-571

TOP-LINE TOOL CASE

MEDIUM CASED CASE

 Built with sturdy embossed leather ABS plastic sides for high strength · Semi-fold-out front and rear walls, each with 8 push-in compartments Sturdy Con-Pearl® interior fittings • 2 CP-7 tool holding racks • Ergonomic handles Variable locks length (mm) cat.-no. width height weiaht (mm) (mm) (kg) 16.000-571 420 185 315 3.1

18.000-581

TOP-LINE TOOL CASE

LARGE SIZED CASE

- Built with sturdy embossed leather
 HDPE plastic sides for high strength
- Semi-fold-out front and rear walls
 Sturdy Con-Pearl® interior fittings
- Variable locks, with ring caps
- 4 CP-7 tool holding racks Plastic compartment with lid in bottom
- Front document pouch

width

(mm)

210

height

(mm)

340

length

(mm)

460

Ergonomic handles

cat.-no.

18.000-581

5530.000-060 SERIES

TOOL ROLL

- WITH STRAP CATCH
- Artificial leather construction



catno.	length (mm)	width (mm)	weight (g)	no. of pockets
5530.000-060	280	305	120	5
5531.000-060	380	320	160	8
5532.000-060	475	325	200	10
5533.000-060	550	315	260	12
5534.000-060	660	315	300	15
5535.000-060	750	330	340	20

5570.000-051

TOP-LINE TOOL CASE

 Artificial leather construction Quick action locks





weight

(kg)

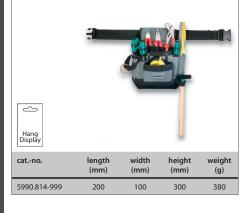
5.4

Tool Cases for Professionals

5990.814-999

BELT POUCH - BIG

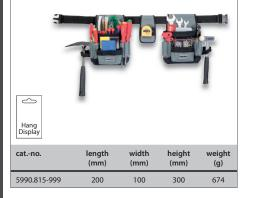
- 5 push-in compartments
- 1 hammer holder
- 1 tape holder with snap hook
- 1 main compartment with 4 rubber tool loops
 Adjustable & removable nylon belt: 1250mm x 48mm



5990.815-999

DOUBLE BELT POUCH

- 2 large belt pouches, each with:
- 5 push-in compartments1 hammer holder
- 1 big front bag
- 2 big main compartments with 3 push-in compartments
- 1 separate measuring tape holder
 Adjustable & removable nylon belt: 1250mm x 48mm



5990.816-999

BELT POUCH - SMALL

- 5 push-in compartments
- 1 big main compartment
 1 tape holder with snap hook
- 1 hammer holder
- 1 button clip for attaching pouch to belt



5990.819-081

HAMMER HOLDER

- Hammer loop with button clip to secure hammer Loop for attaching holder to belt
- Genuine leather





5990.820-081

KNIFE BAG

- Designed to hang from belt



5990.821-031

NAIL BAG

- 2 main compartments for nails/screws
- 2 loops to hang bag from belt Genuine leather



802.000-981

CLIP-STRIP SET

· 3 strips, each with 12 flexible double clips PVC construction

