SL1206 (GeoHelix®-S)

Active GPS Antenna Product Specification

SARANTEL

Product Description

Built on patented PowerHelix® filtering antenna technology, the SL1206 surface-mount high-gain GPS antenna is the smallest active quadrifilar helix antenna available, providing high performance in difficult GPS applications. The SL1206 integrates a high-performance, high-gain, low-noise amplifier with Sarantel's GeoHelix®-P2 antenna for receivers requiring an active input. The SL1206 active antenna is ideal in applications where:


- the device is handheld, body-worn, or otherwise surrounded by high-dielectric materials that would de-tune conventional antennas;
- the antenna is tightly integrated with other antennas, e.g., Bluetooth®/GPS receivers or GPS/GSM mobile phones;
- there are tight constraints on the size of the device or the amount of space allocated to ground planes;
- the GPS receiver requires 20dB or more of input pre-amplification;
- the orientation of the device is random; or
- the antenna will be embedded in the device.

The SL1206 antenna is balanced, which isolates it from the device and enables the antenna to reject common mode noise resident on the device ground plane. The construction and materials of the antenna constrain its near-field to a very small volume, therefore materials near the antenna have negligible de-tuning effects and the antenna maintains its pattern and efficiency in the presence of dielectric loading. As a dielectrically loaded antenna with a high-performance SAW filter, the SL1206 antenna effectively attenuates signals from common GSM and ISM frequencies by as much as 30dB, minimizing the need for additional filtering.

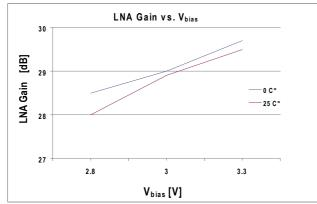
The SL1206 antenna may be deployed in an external, "stub-style" configuration, but it is also a simple antenna to embed due to its isolation properties. The antenna is deployed with either a black radome or an ABS plastic sleeve.

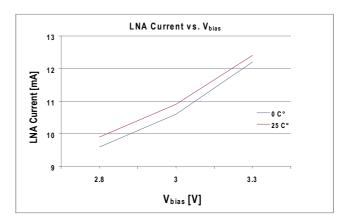
Specifications

	Minimum	Typical	Maximum	Unit
Part Number	SL1206(see page 4 for detailed part numbers)			Each
Туре	Quadrifilar Helix			
Frequency	1573.42	1575.42	1577.42	MHz
Polarization	Right-hand circular polarized			
Voltage	2.8	3.3	3.6	V
Current		13	15	mA
Gain	+24	+25		dBic
Beamwidth		135		Degrees
Bandwidth (3dB)		20		MHz
Axial Ratio		<2.0		@Zenith
VSWR		<2.0:1	2.3:1	
Impedance		50		
Noise Figure		1.2	1.3	dB
Input 3rd Order Intercept Point		-10		dBm
Operating Temperature	-40	+20	+85	°C
Element Dimensions	10 (diameter) x 17 (length)			mm
Overall Dimensions (w/radome)	13 (dia) x 14.6 (width) x 44 (length)			mm
Weight (excl radome or sleeve)	8.4			grams
Mounting	SMT			



Low Noise Amplifier Characteristics

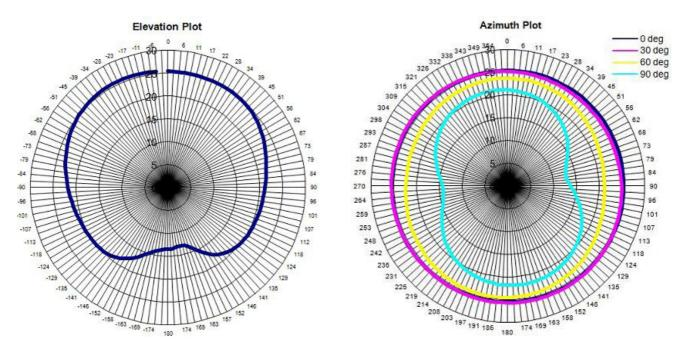




The SL1206 high-gain, low-noise amplifier, optimized for 3Vdc, provides 25dB peak gain with less than 1.25dB insertion loss at a current draw of less than 14mA.

This antenna is ideal for receivers with an input gain spec of 20 to 30dB

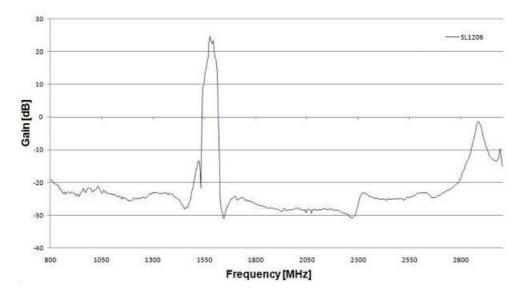
Radiation Patterns (dBic)



The strength of the PowerHelix antenna technology is its immunity to de-tuning in the presence of dielectric loading, like human tissues. The SL1206 antenna retains efficiency and polarization near the human body. Conventional antennas lose 5-10dB of gain in similar circumstances.





Filtering Response



Frequency (MHz)		S ₁₂ (dB)
860	GSM 900	-24
970		-24
1575.42	GPS (L1)	+25
1700	GSM 1800	-25
1800		-27
1900		-28
2450	Bluetooth/WiFi	-27

Antenna Integration Options





The SL1206 antennas may be mounted externally or embedded within a device. External applications will give the antenna the greatest field of view, however embedded applications can be designed with minimal impact on antenna performance. When mounting externally, the groove in the radome should be used as a mechanical support. When mounting internally, the ABS sleeve must be used to ensure on-frequency performance. For further information on embedding the GeoHelix antenna, see the embedding guideline documents on Sarantel's website.



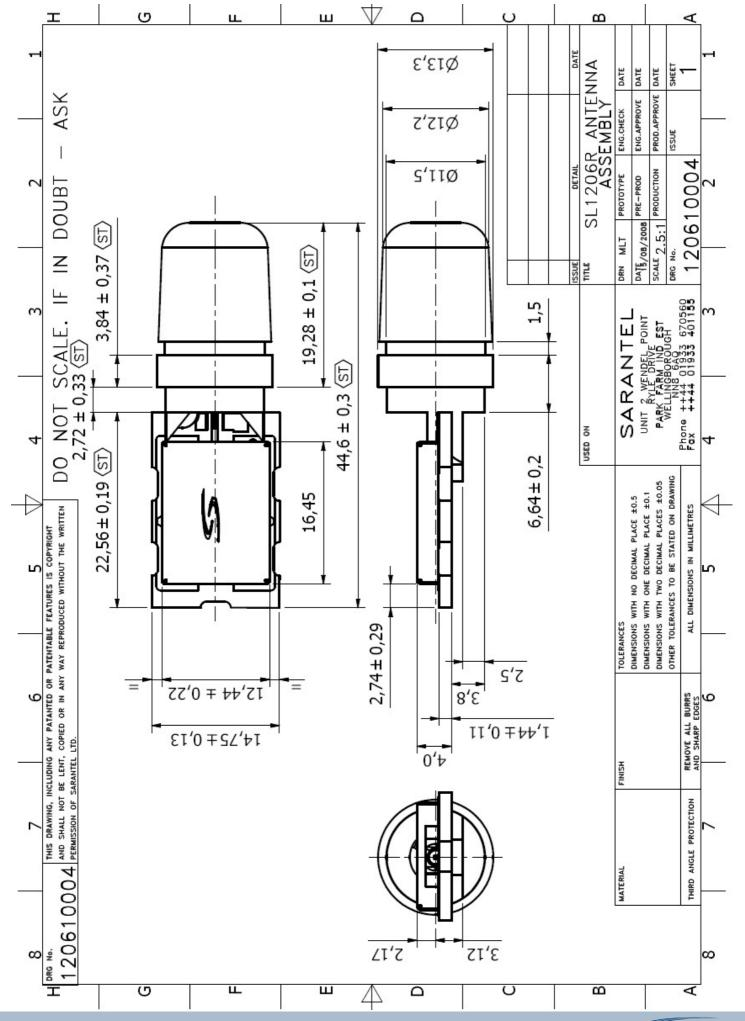
Ordering Guide for the SL1206 antenna

Part Number	Description	MOQ	Pack Size
SL1206	GeoHelix® S Antenna	400	400
SL1206R	GeoHelix® S Antenna with Radome	400	400
SL1206SA	GeoHelix® S Antenna with Long Sleeve	400	400
SL1206SB	GeoHelix® S Antenna with Short Sleeve	400	400

Notes

- 1. Orders placed for below MOQ or not in multiples of pack quantities will be subject to a \$20 handling fee
- 2. SL1206SA should only be used in existing application where SL1206 with sleeve replaces the previous S-Type antenna. SL1206SA is not recommended for new designs, use SL1206SB.
- 3. For further guidance on selecting the correct part number please contact Sarantel distributors or info@sarantel.com





Mechanical Drawings - Pinout G Θ SL1206 ANTENNA FOOTPRINT DATE SHEET DATE DATE APPLICATION PROD.APPROVE ENG.APPROVE ENG.CHECK PIN OUT FOR SMT ISSUE GND GND RF OU GND PRODUCTION PROTOTYPE PRE-PROD DOUB DATE/08/2008 2:1 206 PIN MLT \mathbf{Z} SCALE SSUE DRN 1/2 M/4 N SARANTEL UNIT 2 WENDEL POINT RYLE DRIVE PARK FARM IND EST WELLINGBORDUGH Phone ++44 Fax ++44 NOT USED ON 00 TOLERANCES TO BE STATED ON DRAWING DIMENSIONS WITH TWO DECIMAL PLACES ±0.05 OTHER TOLERANCES TO BE STATED ON DRAWING DIMENSIONS WITH ONE DECIMAL PLACE ±0.1 DIMENSIONS WITH NO DECIMAL PLACE ±0.5 THIS DRAWING, INCLUDING ANY PATANTED OR PATENTABLE FEATURES IS COPYRIGHT AND SHALL NOT BE LENT, COPIED OR IN ANY WAY REPRODUCED WITHOUT THE WRITTEN DIMENSIONS IN MILLIMETRES DRAWING, INCLUDING ANY PATANTED OR PATENTABLE FEATURES IS COPYRIGHT 6,0 6,3 ALL

6 m

4,

6

m

m

ш

3,5

0

9'01

I4,75 ± 0,13



В

EDGES 6

REMOVE ALL I

PROTECTION

ANGLE

THIRD

8

G

9

PERMISSION OF SARANTEL LTD.

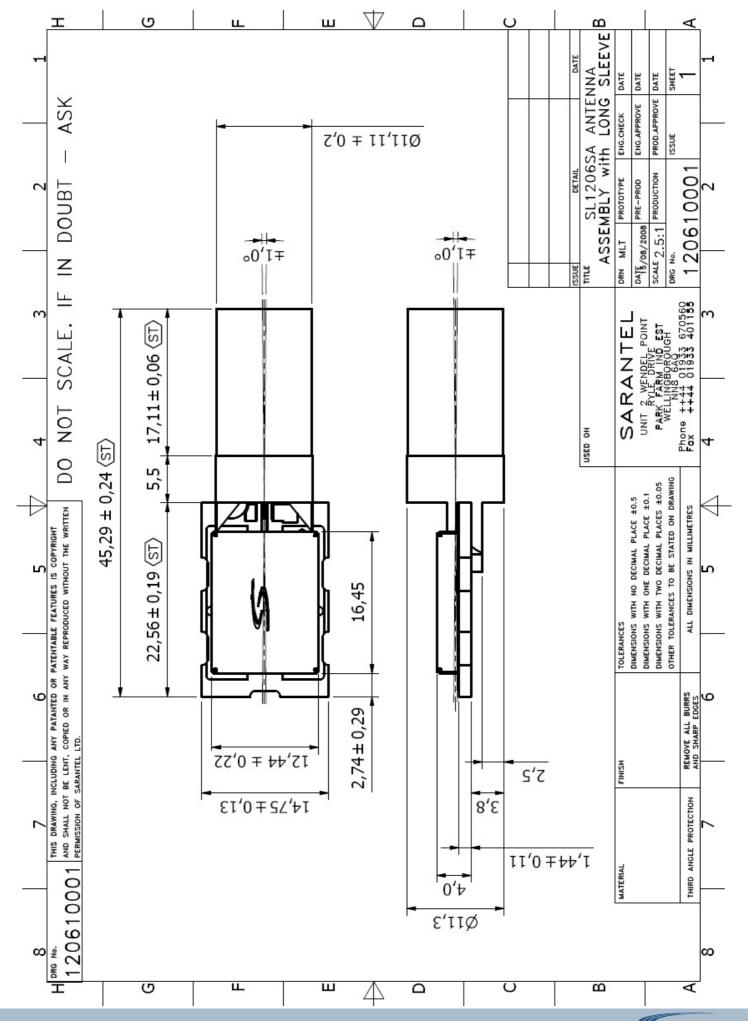
120610002

∞ ું

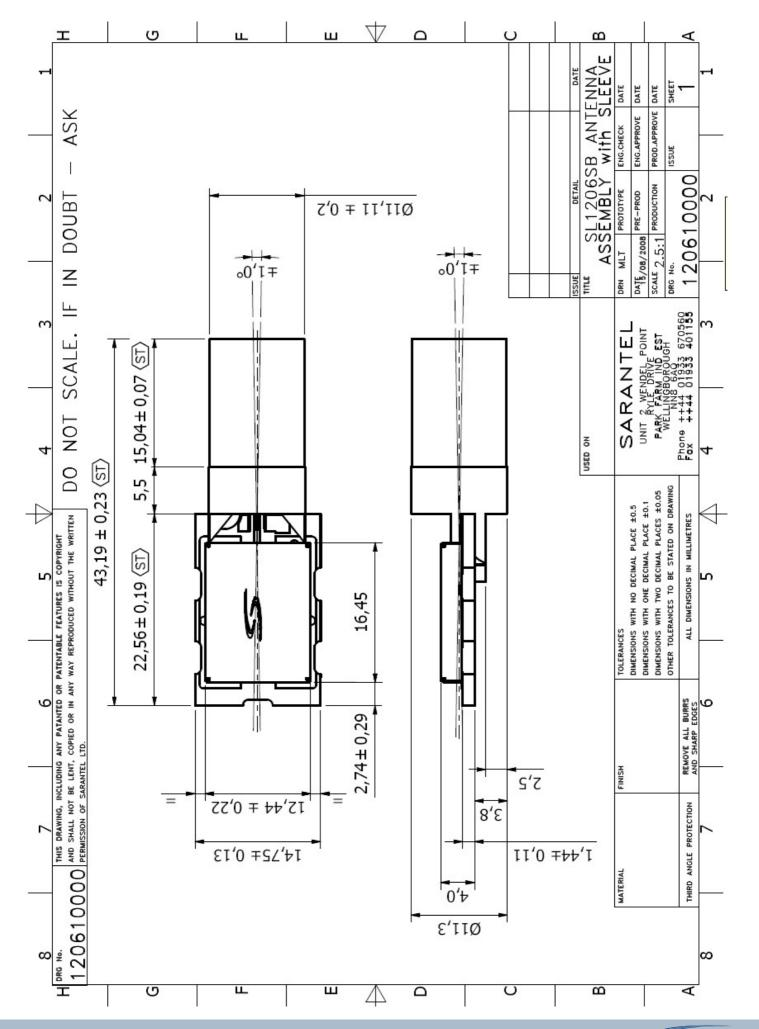
Δ

Mechanical Drawings - Without Radome \triangle В SL1206 ANTENNA ASSEMBLY SHEET DATE DATE DATE ASK PROD.APPROVE ENG.APPROVE ENG.CHECK 120610003 PRODUCTION PROTOTYPE PRE-PROD DOUB SCALE 2.5:1 F DATE/08/2008 M +0'0 ∓ 0'0T \mathbf{Z} ISSUE DRN °00,1± UNIT 2 WENDEL POINT RYLE DRIVE PARK FARM IND EST WELLINGBORDIGH WELLINGBORDIGH NR 8 6A9 Phone ++44 01933 401151 00'T∓ SARANTE SCALI $14,29 \pm 0,31(ST)$ NOT ŏ USED 00 DIMENSIONS WITH NO DECIMAL PLACE ±0.5 DIMENSIONS WITH ONE DECIMAL PLACE ±0.1 DIMENSIONS WITH TWO DECIMAL PLACES ±0.05 OTHER TOLERANCES TO BE STATED ON DRAWING THIS DRAWING, INCLUDING ANY PATANTED OR PATENTABLE FEATURES IS COPYRIGHT AND SHALL NOT BE LENT, COPIED OR IN ANY WAY REPRODUCED WITHOUT THE WRITTEN PERMISSION OF SARANTEL LTD. ST DIMENSIONS IN MILLIMETRES Ŋ 0,26 + 42,3 $22,56 \pm 0,19 \langle ST \rangle$ ALL 16,45 . BURRS EDGES REMOVE ALL I $2,74 \pm 0,29$ 5′7 ANGLE PROTECTION 8'8 11'0 # ++'1 MATERIAL THIRD 000 15,44 ± 0,22 0't ø £1'0 \ 52'\f1 20 ထ ခဲ့ 8 είτιφ 9



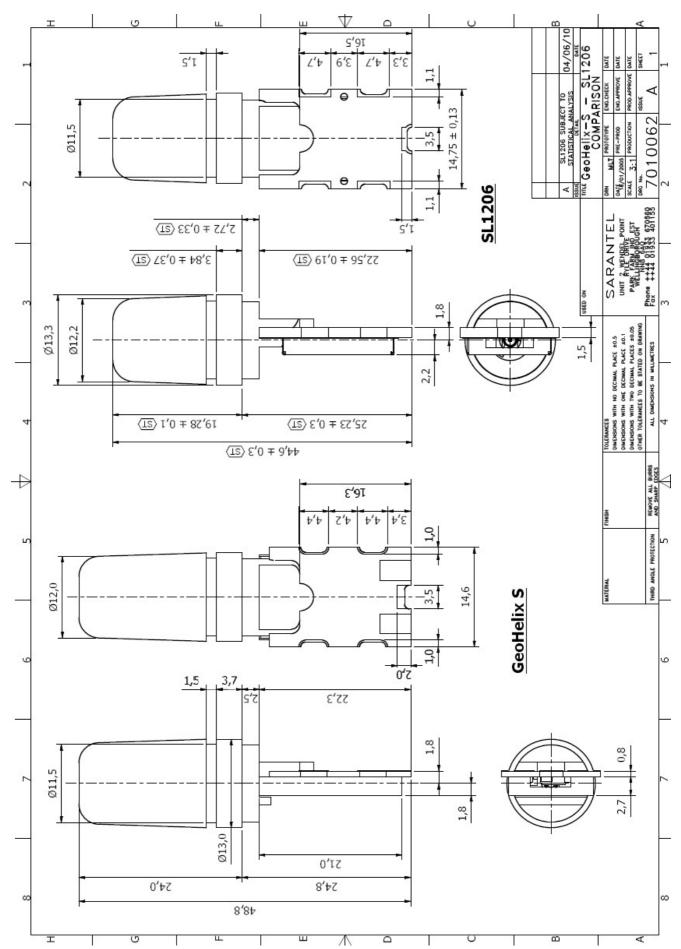


SARANTEL



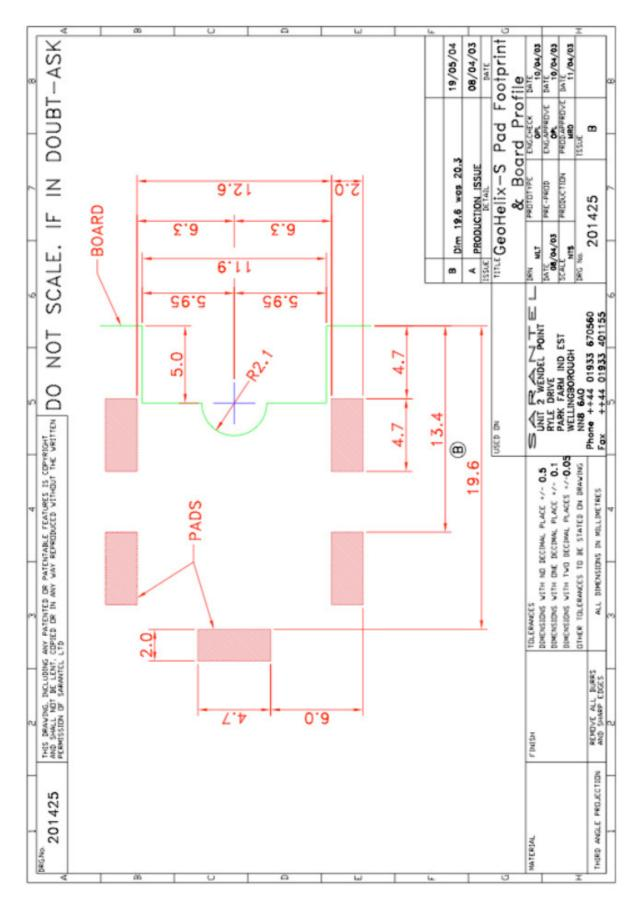


Mechanical Drawings - Geohelix-S - SL1206 Comparison





Mechanical Drawings - Pad Layout





RoSH Compliance Statement



SARANTEL LTD Unit 2. Wendel Point Ryle Drive. Park Farm South Wellingborough. NN8 6BA

> Tel: +44 1933 670560 Fax:+44 1933 401155

Email: enquiry@sarantel.com
Web: www.sarantel.com

RoHS/Lead-Free Compliance

Dear Sir / Madam:

This letter is intended to answer questions from our customers, partners and suppliers regarding the compliance of Sarantel Ltd products with the following EU directives:

2006/96: Waste Electrical and Electronic Equipment (WEEE)

2000/53: End of Life Vehicle (ELV)

2002/95: Restriction of the Use of Certain Hazardous Substances in Electrical and Electronic

Equipment (RoHS); (effective 1st July 2006)

1907/2006 Regulation on the registration, evaluation and authorisation of Chemicals (REACH)

The directives aim is to avoid or limit the use of hazardous materials such as lead, mercury, cadmium and hexavalent chromium, as well as brominated substances – PBDE (polybrominated diphenol ethers) and PBB (polybrominated biphenyls).

Also in accordance with Article 33 of REACH we will supply relevant data on the composition of any Articles containing substances of Very High Concern (SVHCs).

Sarantel has shipped compliant product since 1st January 2006 and incorporated the requirements of 2002/95 into the product technology development roadmaps. We are committed to the supply of lead-free/RoHS compliant devices in current and future product introductions.

Please contact your local sales representative should further information be required.

David Wither Chief Executive Officer Mark Dowsett Director of Quality

Registration No.: 03960217 VAT No.: GB 754 6304 29



About Sarantel

Sarantel designs and manufactures dielectrically loaded antennas based on patented PowerHelix® filtering antenna technology. Sarantel's antennas are ideal for applications in which the radio device is small, handheld, or body-worn, or in devices with multiple transceivers and high levels of common mode noise. Sarantel antennas can be mounted externally or easily embedded within a device.

Sarantel antennas are protected by US and other granted or pending international patents.

GeoHelix®, PowerHelix®, and the Sarantel logo are registered trademarks of Sarantel Ltd.

Contact Sarantel

Sarantel Ltd. (HQ) Unit 2, Wendel Point Ryle Drive, Park Farm South Wellingborough, NN8 6BA United Kingdom

Ph: +44 1933 670560 Fax: +44 1933 401155 Email: info@sarantel.com Web: www.sarantel.com

Global Distributors & Representatives www.sarantel.com/wheretobuy


Application Support

Sarantel are committed to our customers' success, and so offer a variety of support options for customers designing RF products.

Check the Sarantel web site at sarantel.com/products for the latest production specifications, technical notes, and application guides for solutions to the most common antenna integration issues.

Contact our applications support group by email at info@sarantel.com for detailed product specifications, including mechanical drawings, surface mount pad layout, embedding recommendations, and other application questions not answered in the technical literature.

For further support options, please contact your local sales representative at www.sarantel.com/wheretobuy.



Sarantel strongly believes in the value of intellectual property and the right of entrepreneurs to protect what they have created. Sarantel demonstrates its commitment to this principle by continuously developing its technology and then filing patents in a number of regions around the world. Additionally, Sarantel is constantly filing new patent applications and has a substantial portfolio of pending applications.

A list of Sarantel's granted patents;

Australia; 707488, 716542, 720873, 769570, 2004223229 Austria; 0791978 Brazil; Pl9508769-9 Canada; 2198318, 2198375, 2245882, 2250790, 2272389, 2357041, 2373941, 2521493 China; ZL00136656.4, ZL00803562.8, ZL00808144.1, ZL95195772.4, ZL97181567.4, ZL97193099.6, ZL97194742.2, ZL99816387.2 Denmark; 0777922, 1088367 Finland; 0791978, 0876688, 0935826, 0941557, 1088367, 1098392, 1147571, 1153458, 1196963, 1609213 France; 0777922, 0791978, 0876688, 0935826, 0941557, 1081787, 1088367, 1098392, 1147571, 1153458, 1196963, 1609213 <u>Germany</u>; 60003157.8-0, 60029538.9-08, 60034042.2-08, 602004010085.4-08, 69535431.0-08, 69722590.9-0, 69723093.7-0, 69726177.8-0, 69730369.1-08, 69923558.8-08, 69930407.5-08 India; 193515, 193751, 193929, 195085, 206740 Italy; 0777922, 0791978, 0876688, 0935826, 1081787, 1088367, 1153458, 1196963 <u>Japan</u>; 3489684, 3489775, 3923530, 3946955, 4052800, 4057612, 4077197, 4099309, 4147260, 4159749, 4188412 Malaysia; MY-112473-A, MY-119077-A, MY-119465-A, MY-123075-A Mexico; 199890, 205239, 213947, 220048, 213633, 232437, 232438, 231633, 259577 Netherlands; 0791978, 1081787 New Zealand; 291852, 334614 Philippines; 1-1995-51169, 1-1997-55284, 1-1997-55978, 1-1997-58557, 1-1999-03167 Russia; 2173009, 2210146, 2339131 Singapore; 37745, 54891, 56480, 116791, 131698 South Korea; 348441, 366071, 446790, 458310, 523092, 625638, 650620, 650621, 650622, 663873, 667216, 667221, 709688, 767329 Spain; 0777922, 0791978, 1088367, 1196963 Sweden; 0777922, 0791978, 0876688, 0935826, 0941557, 1081787, 1088367, 1098392, 1147571, 1153458, 1196963, 1609213 Switzerland; 0791978, 1081787, 1196963 Taiwan; 094978, 108488, 123671, 144801, 156702, 285980, M 312023 Thailand; 17812, 19360, 19570, 23745 United Kingdom; 1081787, 1147571, 2292257, 2292638, 2309592, 2310543, 2311675, 2321785, 2326532, 2326533, 2338605, 2351850, 2356086, 2367429, 2383901, 2399948, 2419037 <u>USA</u>; 5854608, 5859621, 5945963, 5963180, 6181297, 6184845, 6300917, 6369776, 6424316, 6552693, 6690336, 6886237, 6914580, 7256752, 7372427, 7408515

