

Recessed Multi-Service Concrete Floor Boxes









CFB7G Series Multi-Service Floor Box

The CFB7G series floor box is the ideal solution for today's conference and training rooms. The increasing demand for both power and audio/video services creates the need for a high-capacity floor box. The CFB7G series provides the right amount of capacity for communication and active multi-media devices, as well as power. Covers, available in brass and aluminum, are low profile and blend with any office environment.



The CFB11G series floor box is designed for maximum capacity to service Audio/Video communications and power requirements. Providing 11-gangs to populate with various services, this floor box is the ultimate in capacity and functionality. Multiple conduit knockouts allow power, voice/data and multimedia cables to be pulled separately.

CFB7G and CFB11G Series Features

- cULus 514 Listed and scrub water approved for carpet, tile and wood floors
- Attractive brass or aluminum covers with stainless steel locking studs
- 4" or 6" depth of concrete pour
- 2" trade size knockouts allow capacity for pre-terminated connectors
- Leveling feet provide before pour adjustment
- Supplied with 11-gauge galvanized steel temporary concrete cover



CFB7G Series



CFB11G Series

- Ideal for the most demanding applications that require A/V and multi-media services
- Accepts industry standard wallplates
- Can be used with the on-grade barrier for grade level installations, which prevents corrosion from contact with the grade
- Over 3.75" of space behind faceplates for active modules, bend radius and pre-terminated connectors.



Covers

Cover options for the CFB series floor boxes include both brushed aluminum and solid brass edging. A large cover recess area allows the installation of floor covering, to conceal the floor box and blend with the office environment. Cable egress doors rotate inward, offering more capacity and eliminating potential trip hazard. Covers are scrub water rated for carpet, tile and wood floors.

- Solid brass and brushed aluminum edging
- Four (4) stainless steel locking studs secure cover closed
- Large carpet recess area
- Covers are fully removable for easy access to connectivity within box

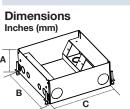


Recessed Multi-Service Concrete Floor Boxes






Floor Boxes








	_	CFB7G4	CFB7G6	CFB11G4	CFB11G6
Min. Depth of	Pour	4.08" (103.5)	6.08" (154.3)	4.08" (103.5)	6.08" (154.3)
Adjustability		Before Pour	Before Pour	Before Pour	Before Pour
Dimensions:	Α	4.08" (103.5)	6.08" (154.3)	4.08" (103.5)	6.08" (154.3)
	В	10.0" (254.0)	10.0" (254.0)	13.5" (342.9)	13.5" (342.9)
	С	12.2" (309.9)	12.2" (309.9)	12.2" (309.9)	12.2" (309.9)
Trade Size Kr	nockouts:				
Sidewalls		(4) x 1", 11/4" concentric	(4) x 1", 11/4", 11/2" concentric	(4) x 1", 11/4" concentric	(4) x 1", 11/4", 11/2" concentric
Back		(3) x 1", 11/4", 11/2" concentric;	(3) x 1", 11/4", 11/2" concentric;	(2) 3/4", 1" concentric;	(2) 3/4", 1" concentric;
		(1) x 2"	(1) 2"	(4) 1", 11/4", 11/2" concentric,	(4) 1", 11/4", 11/2" concentric,
				(1) 2"	(1) 2"
Bottom		(4) x 1", 11/2", 11/4" concentric	(4) x 1", 11/4", 11/2" concentric	(5) 1", 11/4", 11/2" concentric;	(5) 1", 11/4", 11/2" concentric;
				(2) 3/4", 1" concentric	(2) 3/4", 1" concentric
Side View	1	X - 1.01"	X - 2.37"	X - 1.02"	X - 2.37"
Depth behind	<u> </u>	Y - 2.41"	Y - 3.77"	Y - 2.42"	Y - 3.81"
mounting		Z - 3.51"	Z - 3.65"	Z - 3.50"	Z - 3.72"
plate	/ ((+)) z				
_1	X				
Accepts indu	stry	(1) 1-gang	(1) 1-gang	(2) 1-gang	(2) 1-gang
standard size	wallplates	(1) 2-gang	(1) 2-gang	(1) 3-gang	(1) 3-gang
(sold separat	ely)	(1) 4-gang	(1) 4-gang	(1) 6-gang	(1) 6-gang
Interior Confi	guration		-	Service Constitution	NO. I SHOW THE PARTY AND





Covers

	CFB7G Series		CFB11G Series	
	Brass	Aluminum	Brass	Aluminum
Flange and cover;	1/4" ec	dging	1⁄4" €	edging
Beveled edge for carpet	CFB7CVRBRS	CFB7CVRALU	CFB11CVRBRS	CFB11CVRALU
Flange and cover;	½" ec	dging	1⁄4" e	edging
Square edge for tile	CFB7TBRS	CFB7TALU	CFB11TBRS	CFB11TALU

Covers provide a recess for floor covering insert.

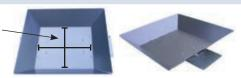
Accessories

On-grade Barrier

CFBOGPAN4

The on-grade barrier is intended for use on installations at grade level. This accessory is installed prior to the concrete pour and provides a barrier between the soil. The on-grade barrier comes with leveling feet and anchor points. Can be used with other Hubbell floor boxes.

Pour Pan Dimensions: 15.75 in. sq. 4 in. depth



Wiring Devices and Multimedia Connectivity

Hubbell Power Devices



Heavy Duty Spec Grade

15A, 125V	HBL5262x
20A, 125V	HBL5362x



Hubbell-Pro™

Finder groove face			
15A, 125V	5262x		
20A, 125V	5362x		



Style Line® Decorator

15A, 125V	DR15x
20A, 125V	DR20x



Isolated Ground Orange

15A, 125V	IG5252
20A, 125V	IG5352



Surge Suppression

15A, 125V	HBL5262xSA
20A, 125V	HBL5362xSA



LED GFCI

15A, 125V	GF15XLA
20A, 125V	GF20xLA



Twist-Lock®

2 FOIE, 3 VVII	e, brown
20A, 125V	HB2310
20A. 250V	HB2320



Twist-Lock®

2 Pole, 3 Wire	e; Brown
30A, 125V	HBL2610
30A, 250V	HBL2620

x=colors: AL (Almond), BK (Black), GY (Gray), I (Ivory), OW (Office White), W (White) or no suffix (Brown)

Keystone Snapfit

Jacks	The state of the s	IIIA.
Color	Category 6	Category 5e
Black	HXJ6BK	HXJ5EBK
Blue	HXJ6B	HXJ5EB



USB Coupler

A to B	SFUSBABx
A to A	SFUSBAAx

x=colors: B (Blue), OW (Office White) or W (White)



RCA Connector

Solder	
110 Termination	
Pass-through	

SFRCx(x) SFRC110(x) SFRC(x)Rx

x=colors: AL (Almond), BK (Black), GY (Gray), El (Electric Ivory), OW (Office White) or W (White) (x)= insulator color: BK (Black), B (Blue), GN (Green), OR (Orange), R (Red), W (White) or Y (Yellow)

3.5mm





F/F Coupler



1.5 Unit, 10 PK



SF35FFx



HDMI Connector

(Couple	er	
3	3" Tail		
Е	3lank l	Mod	dul
- 4	1.14.24	10	

HDMIC1 HDMIT1 IMBDS1W

1 Unit, 10 PK

Hubbell's iSTATION Modular Face Plate Frames



Front Loading Frame

White 1-gang IMF1W 2-gang IMF2W



Front Loading Frame

Stainless Steel

1-gang IMS1 3-gang IMS3 2-gang IMS2 4-gang IMS4

The IMF/IMS series accept any modules in 3 unit combinations for 1-gang; and 6 unit combinations for 2-gang applications.

Wallplates

Stainless Steel and White Nylon



	Duplex	(Decorat	or	Diank	
Gang	S/S	White Nylon	S/S	White Nylon	S/S	White Nylon
1	SS8	NP8W	SS26	NP26W	SS13	NP13W
2	SS82	NP82W	SS262	NP262W	SS23	NP23W
3	SS83	NP83W	SS263	NP263W	SS33	NP33W
4	SS84	NP84W	SS264	NP264W	SS43	NP43W
6	_	_	SS266	NP266W	_	_

Single Recep. 1.40" Dia.			Single Recep. 1.60" Dia.	
Gang	S/S	White Nylon	S/S	White Nylon
1	SS7	NP7W	SS720	NP20W
2	SS72	_	SS320	_

See full line catalog for all color options. For custom wallplate options see the full line catalog or contact your local sales office.

X-END™

X-END™ Keystone Snap Fit Connectors



Keystone, 4" Tail Keystone, 90° **SFAVCN SFAVCS** Keystone, Straight

X-END™ AV Plug-n-Play Bulk Connectors

15-Pin HD15: 8-pin Female

10 I III I D 10, 0 PII I CITIAIC	
Straight 180°	15S6P1*
Angled 45°	15A6P1*
Right Angle 90°	15N6P1*
	4

* Add 0 at end of part number to get a package of 10 pieces

X-END™ Plug-n-Play Modules

8-pin Female S-Video with 3.5mm Audio: 1U S-Video with 2 RCA L/R Audio; 1U 3 RCA Composite Video w/L/R Audio; 1U 3 RCA Component Video: 1U 3 RCA Composite S-Video w/L/R Audio; 1.5U

4 RCA Component Video w/S/PDIF; 1.5U 5 RCA Component Video w/LR Audio; 1.5U 3 RCA Component w/ 3.5mm Audio; 1.5U 3 RCA Component with S-Video; 1.5U 5-BNC RGBHV; 1.5U

xx = Module Color: AL (Almond), BK (Black), El (Electric Ivory), GY (Gray), LA (Light Almond), OW (Office White) or W (White)

X-END™ AV Plug-n-Play

Application Tails 8-pin Female; 1ft Tail



15-Pin HD15 Male (VGA Style) * Add 0 at end of part number to get a package of 10 pieces

X-END™ AV Plug-n-Play Application Patching Runs

8-pin Female



xx = length: 05 = 5'; 10 = 10'

A/V Horizontal Run

Description	Non-Plenum	Plenum
8-Pin	VGA6xxxBK	VGA6PxxxBK
vvv-longth: 5 ft	(05) to 100 ft (100) Orde	r in multiples of 5 ft



IMS3581xx

IMSRA81xx

IMR8P1xx

IMCR81xx

IMSRC815xx

IMCRD815xx

IMCAR815xx IMC35815xx

IMSCCR815xx

IMB815xx

AVS35T1

AVSRAT1

AVRCT1

AVCRT1

AVSRCT1

AVCRDT1

AVCART1

AVC35T1

AVSCRT1

AVBT1

15T6P1*

15MP6P1*

AVS35xx

AVSRAxx

AVRCxx

AVCRxx

AVSRCxx

AVCRDxx

AVCARxx

AVC35xx

AVSCRxx

AV15Mxx

AVBxx

HDMI Decorator Frame

Description	1-Port	2-Port
Female to Female	NS801x	NS802x
1 A1 (A1 D E	N (D) 1) 0)	(0) 1 //

x=color: AL (Almond), BK (Black), GY (Gray), I (Ivory), LA (Light Almond) or W (White)



www.hubbell-wiring.com www.hubbell-premise.com

