


SLF7045T-151MR50-H

Applications	Automotive Grade
Feature	Wire Wound Wire Wound
	Shield Magnetic Shield
	Ferrite Core Ferrite Core
	AEC-Q200 AEC-Q200
Series	SLF-H Series / SLF7045-H Type
Status	PROD





Size			
Length(L)	7.00mm +/-0.20mm		
Width(W)	7.00mm +/-0.20mm		
Thickness(T)	4.50mm +/-0.30mm		
Recommended Land Pattern (A)	1.50mm Nom.		
Recommended Land Pattern (B)	4.80mm Nom.		
Recommended Land Pattern (C)	2.20mm Nom.		

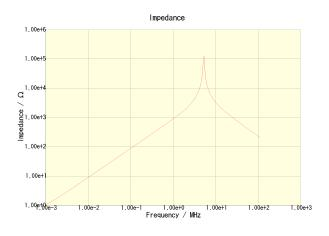
Electrical Characteristics			
Inductance	150uH +/-20% at 100kHz		
Rated Current (L Change) [Max.]	500mA (10% Down)		
Rated Current (Temperature Rise) [Typ.]	540mA (20degC Rise)		
DC Resistance [Nom.]	550mΩ		
DC Resistance [Max.]	660mΩ		

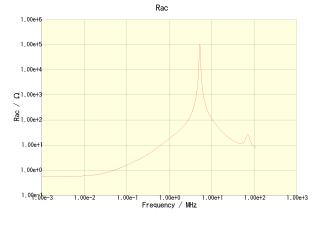
Other			
Operating Temp. Range (Including Self-Temp. Rise)	-40 to 125degC		
Soldering Method	Reflow, Iron Soldering		
AEC Q200	Yes		
Packing	Blister (Plastic)Taping [330mm Reel]		
Package Quantity	1000Pcs Min.		
Weight	0.57g		

•This PDF document was created based on the data listed on the TDK Corporation website. •All specifications are subject to change without notice. **⊗TDK** Inductors(Coils)

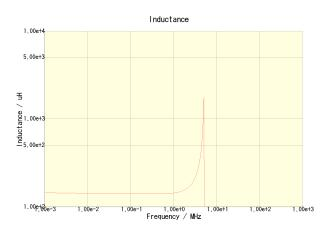
SLF7045T-151MR50-H

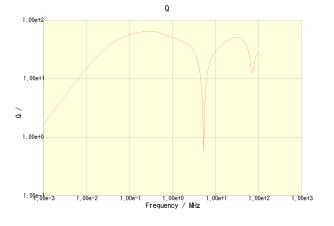
Characteristic Graphs (This is reference data, and does not guarantee the product's characteristics.)





SLF7045T-151MR50-H





SLF7045T-151MR50-H

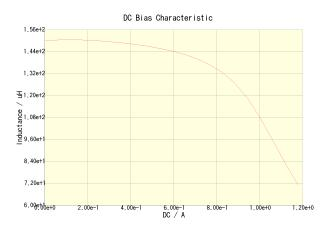
SLF7045T-151MR50-H

SLF7045T-151MR50-H

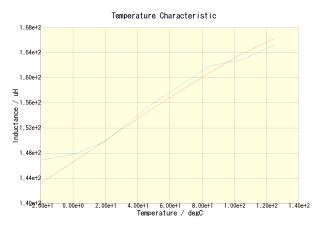
•This PDF document was created based on the data listed on the TDK Corporation website. •All specifications are subject to change without notice. **⊗TDK** Inductors(Coils)

SLF7045T-151MR50-H

Characteristic Graphs (This is reference data, and does not guarantee the product's characteristics.)

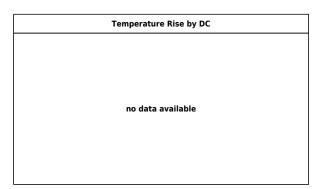


SLF7045T-151MR50-H(Amb. Temp. = 20degc)



SLF7045T-151MR50-H(DC = 0A)

SLF7045T-151MR50-H(DC = 0.25A)



This PDF document was created based on the data listed on the TDK Corporation website.All specifications are subject to change without notice.