

206 SERIES BULB REPLACEMENT LED



FEATURES

- T1¾ Midget Flange Sx6s Base
- Flat topped LED
- · Range of LED colour options
- · Range of voltage options
- Fit and Forget
- · Centre contact anode as standard
- · Warm White version available

BENEFITS

- · Direct replacement for standard bulb fitting
- Flat topping gives even illumination of large lens areas
- · No colour filter required
- · Manufactured with internal resistor
- · Outstanding reliability
- · Standard polarity replacement
- · Warm White LED may be used behind coloured lens as a true replacement for a filament lamp

Marl Part Number	LED Colour	Typical Voltage DC Vopr	Typical Current DC lopr	Typical LED Luminous Intensity	Typical LED Wavelength λp	Operating Temp Topr *	Storage Temp Tstg
206-501-20-38	Red	5-6	20	458	625	-40 to +75	-40 to +100
206-521-20-38	Yellow	5-6	20	440	590	-40 to +75	-40 to +100
206-532-20-38	Green	5-6	20	2157	520	-40 to +75	-40 to +100
206-930-20-38	Blue	5-6	20	452	470	-40 to +75	-40 to +100
206-993-20-38	Warm White	5-6	20	799	See Below	-40 to +75	-40 to +100
206-997-20-38	Cool White	5-6	20	1359	See Below	-40 to +75	-40 to +100
206-501-21-38	Red	12	20	458	625	-40 to +75	-40 to +100
206-521-21-38	Yellow	12	20	440	590	-40 to +75	-40 to +100
206-532-21-38	Green	12	20	2157	520	-40 to +75	-40 to +100
206-930-21-38	Blue	12	20	452	470	-40 to +75	-40 to +100
206-993-21-38	Warm White	12	20	799	See Below	-40 to +75	-40 to +100
206-997-21-38	Cool White	12	20	1359	See Below	-40 to +75	-40 to +100
206-501-23-38	Red	24-28	15	346	625	-40 to +75	-40 to +100
206-521-23-38	Yellow	24-28	15	330	590	-40 to +75	-40 to +100
206-532-23-38	Green	24-28	15	1815	520	-40 to +75	-40 to +100
206-930-23-38	Blue	24-28	15	364	470	-40 to +75	-40 to +100
206-993-23-38	Warm White	24-28	15	618	See Below	-40 to +75	-40 to +100
206-997-23-38	Cool White	24-28	15	1063	See Below	-40 to +75	-40 to +100
206-501-24-38	Red	48	12	236	625	-40 to +75	-40 to +100
206-521-24-38	Yellow	48	12	217	590	-40 to +75	-40 to +100
206-532-24-38	Green	48	12	1360	520	-40 to +75	-40 to +100
206-930-24-38	Blue	48	12	270	470	-40 to +75	-40 to +100
206-993-24-38	Warm White	48	12	420	See Below	-40 to +75	-40 to +100
206-997-24-38	Cool White	48	12	743	See Below	-40 to +75	-40 to +100
		Vdc	mA	mcd	nm	°C	°C

Typical Emission Colours Warm White LED					
X	0.4255	0.4390	0.4970	0.4770	
Υ	0.4000	0.4310	0.4466	0.4137	

Typical Emission Colours Cool White LED					
Χ	0.275	0.28	0.29		
Υ	0.27	0.28	0.30		

NOTES

Intensities (Iv) and colour shades of white (X-Y co-ordinates) may vary between LEDs within a batch. Additional LED Colours, Voltage Options and Reverse Polarity options available for semi-custom projects. Please contact our Sales Team. All LED components are supplied in anti-static packaging.
* For operating temperature derating graphs, please refer to sheet 2.











206 SERIES **BULB REPLACEMENT LED**

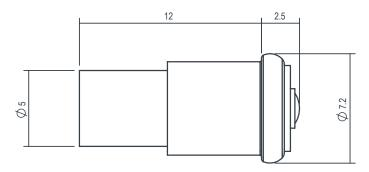
TECHNICAL DATA

Series	Lamp Base Style	Metric Equivalent	Max. Power Dissipation
206	T1¾ MF Sx6s	5	500
		mm	mW

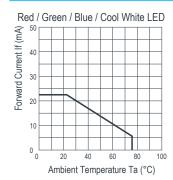
TECHNICAL DRAWING

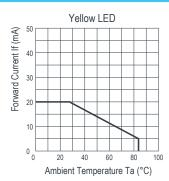
Weight (g): 0.5

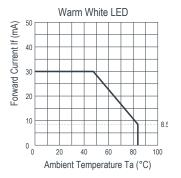
Dimensions in mm (typical). Not to scale. Green dot on base of product signifies centre contact cathode -ve. Colour dot on LED denotes LED colour.



DE-RATING GRAPHS







DESIGN CONSIDERATIONS

Single-Chip LEDs

All devices feature water clear high intensity LEDs as standard. In devices where discrete LEDs are used, the single chip LED devices have been modified by the removal of the domed portion of the encapsulation (flat-topped) to provide even illumination of switches and annunciators. Non flat topped versions are also available.

Flat-topping does not apply to devices using surfacemounted device (SMD) LEDs.

Product Evaluation

Filament replacement LEDs have been specifically designed to meet the primary objective of providing improved reliability. As this product range is suitable for both new-build and retro-fit, (sometimes in very old systems), a wide range of illuminated push button switches and lamp holders can be encountered. Due to subjectivity, evaluation of the LED type is recommended, (samples of all standard models are

available). Care should be taken to correctly simulate operating ambient light conditions to ensure that the correct device has been selected to maximise viewing characteristics such as viewing angle, colour compatibility and on/ off contrast ratio.

Electro-Static Discharge (ESD)

Build up of electro-static discharge occurs in many situations involving people moving and handling products. The range of possible situations is very diverse but voltage levels as high as several thousand volts can and do arise in many individual situations. When an operator charged up to these levels handles a static sensitive device, there is a very probable likelihood that the device will be irreversibly damaged. It is essential that precautions are taken at all stages during manufacture and assembly of these products. Although LEDs were never considered to be static sensitive devices, changes in manufacturing

technology and materials used to produce higher intensity products over a large range of the wavelength spectrum have changed this. Marl has an approved system of ESD control from goods in, through production and into final packing and despatch. Marl recommend all users of LED based products follow the guidelines of BS 100015.

Voltage, Current and Temperature

The forward voltage / current value of an LED is dependent upon the ambient temperature of the environment in which it is operated. Therefore, care must be taken to operate the LED at the correct voltage / current values, depending upon the ambient temperature.

Marl should be contacted if the device is to be operated outside the temperature range specified. Marl accept no liability for any product that is operated outside the stated voltage or temperature range.









F +44 (0) 1229 585 155 | E sales@marl.co.uk | www.leds.co.uk