GSD2004W



MECHANICAL DATA

Weight: approx. 10.3 mg Packaging codes/options:

18/10K per 13" reel (8 mm tape), 10K/box 08/3K per 7" reel (8 mm tape), 15K/box

Case: SOD-123

Vishay Semiconductors

Small Signal Switching Diode, High Voltage

FEATURES

- Silicon epitaxial planar diode
- Fast switching diode, especially suited for applications requiring high voltage capability
- AEC-Q101 qualified
- Base P/N-E3 RoHS-compliant, commercial **RoHS** compliant
- Base P/N-HE3 RoHS-compliant, AEC-Q101 qualified
- Material categorization: For definitions of compliance please see <u>www.vishay.com/doc?99912</u>

-	

 PARTS TABLE

 PART
 ORDERING CODE
 INTERNAL CONSTRUCTION
 TYPE MARKING
 REMARKS

 GSD2004W
 GSD2004W-E3-08 or GSD2004W-E3-18
 Single diode
 B6
 Tape and reel

ABSOLUTE MAXIMUM RATINGS (T _{amb} = 25 °C, unless otherwise specified)						
PARAMETER	TEST CONDITION	SYMBOL	VALUE	UNIT		
Continuous reverse voltage		V _R	240	V		
Repetitive peak reverse voltage		V _{RRM}	300	V		
Forward current (continuous)		I _F	225	mA		
Repetitive peak forward current		I _{FRM}	625	mA		
Nen venetitive neek femueral euwent	t _p = 1 μs	I _{FSM}	4	A		
Non-repetitive peak forward current	t _p = 1 s	I _{FSM}	1	A		
Power dissipation ⁽¹⁾		P _{tot}	350	mW		

THERMAL CHARACTERISTICS (T _{amb} = 25 °C, unless otherwise specified)					
PARAMETER	TEST CONDITION	SYMBOL	VALUE	UNIT	
Typical thermal resistance junction to ambient air ⁽¹⁾		R _{thJA}	357	K/W	
Junction temperature		Тj	150	°C	
Storage temperature range		T _{stg}	- 65 to + 150	°C	
Operating temperature range		T _{op}	- 55 to + 150	°C	

Note

⁽¹⁾ Valid provided that electrodes are kept at ambient temperature.

GSD2004W-HE3-08 or GSD2004W-HE3-18

Rev. 1.7, 13-May-13

Document Number: 85729

1

www.vishay.com

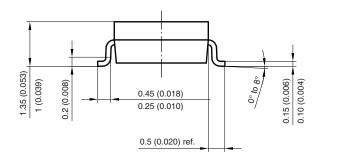
ISHAY

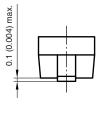
GSD2004W

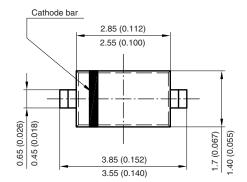
Vishay Semiconductors

ELECTRICAL CHARACTERISTICS (T _{amb} = 25 °C, unless otherwise specified)						
PARAMETER	TEST CONDITION	SYMBOL	MIN.	TYP.	MAX.	UNIT
Reverse breakdown voltage	I _R = 100 μA	V _(BR)	300			V
	V _R = 240 V	I _R			100	nA
Leakage current	$V_{R} = 240 \text{ V}, \text{ T}_{j} = 150 ^{\circ}\text{C}$	I _R			100	μA
Forward voltage	I _F = 20 mA	V _F		0.83	0.87	V
	I _F = 100 mA	VF			1	V
Diode capacitance	$V_F = V_R = 0$, f = 1 MHz	CD			5	pF
Reverse recovery time	$I_{\rm F} = I_{\rm R} = 30 \text{ mA}, i_{\rm R} = 3 \text{ mA}, \\ R_{\rm L} = 100 \ \Omega$	t _{rr}			50	ns

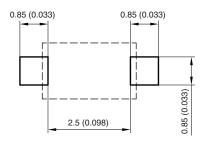
PACKAGE DIMENSIONS in millimeters (inches): SOD-123







Mounting Pad Layout



Rev. 4 - Date: 24. Sep. 2009 Document no.: S8-V-3910.01-001 (4) ¹⁷⁴³²



Vishay

Disclaimer

ALL PRODUCT, PRODUCT SPECIFICATIONS AND DATA ARE SUBJECT TO CHANGE WITHOUT NOTICE TO IMPROVE RELIABILITY, FUNCTION OR DESIGN OR OTHERWISE.

Vishay Intertechnology, Inc., its affiliates, agents, and employees, and all persons acting on its or their behalf (collectively, "Vishay"), disclaim any and all liability for any errors, inaccuracies or incompleteness contained in any datasheet or in any other disclosure relating to any product.

Vishay makes no warranty, representation or guarantee regarding the suitability of the products for any particular purpose or the continuing production of any product. To the maximum extent permitted by applicable law, Vishay disclaims (i) any and all liability arising out of the application or use of any product, (ii) any and all liability, including without limitation special, consequential or incidental damages, and (iii) any and all implied warranties, including warranties of fitness for particular purpose, non-infringement and merchantability.

Statements regarding the suitability of products for certain types of applications are based on Vishay's knowledge of typical requirements that are often placed on Vishay products in generic applications. Such statements are not binding statements about the suitability of products for a particular application. It is the customer's responsibility to validate that a particular product with the properties described in the product specification is suitable for use in a particular application. Parameters provided in datasheets and / or specifications may vary in different applications and performance may vary over time. All operating parameters, including typical parameters, must be validated for each customer application by the customer's technical experts. Product specifications do not expand or otherwise modify Vishay's terms and conditions of purchase, including but not limited to the warranty expressed therein.

Except as expressly indicated in writing, Vishay products are not designed for use in medical, life-saving, or life-sustaining applications or for any other application in which the failure of the Vishay product could result in personal injury or death. Customers using or selling Vishay products not expressly indicated for use in such applications do so at their own risk. Please contact authorized Vishay personnel to obtain written terms and conditions regarding products designed for such applications.

No license, express or implied, by estoppel or otherwise, to any intellectual property rights is granted by this document or by any conduct of Vishay. Product names and markings noted herein may be trademarks of their respective owners.