# Unidirectional and Bidirectional Surface Mount Transient Voltage Suppressor





#### Features:

- Rating to 200V VBR
- For surface mounted applications
- Reliable low cost construction utilizing molded plastic technique
- Plastic material has UL recognition 94V-0
- Typical IR less than 1µA above 10V
- Fast response time: typically less than 1ns for Uni-direction, less than 5ns of Bi-direction, from 0 Volts to BV min

## **Mechanical Data:**

Case : Molded Plastic

Polarity : Cathode band denotes uni-directional device

No cathode band denotes bi-directional device

Weight : 0.007 ounces, 0.21 grams

Reverse Voltage : 5 to 440 Volts Power Dissipation : 1500 Watts

# **Maximum Ratings and Electrical Characteristics:**

Rating at 25°C ambient temperature unless otherwise specified.

Single phase, half wave, 60Hz, resistive or inductive load.

For capacitive load, derate current by 20%

Characteristics	Symbol	Values	Unit		
Peak pulse power dissipation with a 10/1000µs waveform	Рррм	1500	Watts		
Peak Forward Surge Current 8.3ms Single Half Sine-Wave Super Imposed on Rated Load (JEDEC Method)	IFSM	200	Amps		
Typical Thermal Resistance, Junction to Ambient (Note1)	Reja	75	°C/W		
Typical Thermal Resistance, Junction to Lead (Note1)	Rejl	15	C/VV		
Operating Temperature Range		-55 to +150	°C		
Storage Temperature Range	Тѕтс	-55 (0 +150			

#### Notes:

- 1. Mounted on P.C.B. with 0.32" × 0.32" (8mm × 8mm) copper pad areas.
- 2. The typical data above is for reference only

Part Number		Marking S		Reverse Stand off Voltage	Breakdown Voltage VBR Volts @ IT		Test Current I <sub>T</sub>	Max. Clamping Voltage Vc@lpp	Max. Reak Pulse Current	Max. Reverse Leakage at V <sub>R</sub>
Uni.	Bi.	Uni.	Bi.	VR (V)	Min. (V)	Max. (V)	@ Ιτ(mA)	Vc(V)	IPP(A)	lκ (μ <b>A</b> )
SMCJ15A+	-	GEM	-	15	16.7	18.5	1	24.4	61.5	1
SMCJ17A+	-	GER	-	17	18.9	20.9	1	27.6	54.3	1





# **Unidirectional and Bidirectional Surface Mount Transient Voltage Suppressor**



#### Notes:

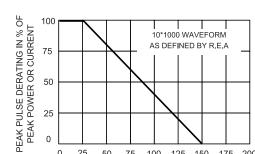
1. Pulse test :  $T_P \le 50 ms$ .

25

0

- 2. Surge current waveform Per Fig. 3 and derate Per Fig. 1.
- 3. V<sub>F</sub> = 3.5V at I<sub>F</sub> = 25A (uni-directional only)
- 4. For bi-directional types with VwM of 10V and less, the ID limit is doubled

# **Ratings and Characteristic Curves**



 $\mathsf{T}_\mathsf{A}$  AMBIENT TEMPERATURE,  $^\circ\!\mathsf{C}$ 

125



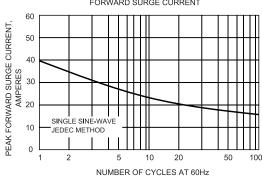


FIG.3-PULSE WAVEFORM

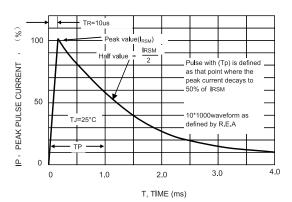


FIG.4-TYPICAL JUNCTION CAPACITANCE

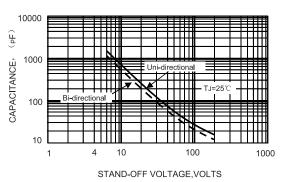


FIG.5-PULSE RATING CURVE

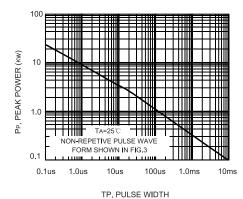
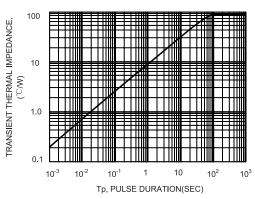


FIG.6-TYPICAL TANSIENT THERMAL IMPEDANCE



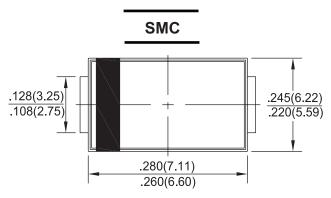
www.element14.com www.farnell.com www.newark.com

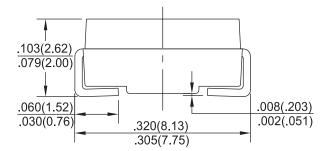


# Unidirectional and Bidirectional Surface Mount Transient Voltage Suppressor



## **Dimensions:**





Dimensions: Inches (Millimetres)

### **Part Number Table**

Description	Part Number		
TVS - Diodes 1500W 15V Uni-Directional	SMCJ15A+		
TVS - Diodes 1500W 17V Uni-Directional	SMCJ17A+		

Important Notice: This data sheet and its contents (the "Information") belong to the members of the Premier Farnell group of companies (the "Group") or are licensed to it. No licence is granted for the use of it other than for information purposes in connection with the products to which it relates. No licence of any intellectual property rights is granted. The Information is subject to change without notice and replaces all data sheets previously supplied. The Information supplied is believed to be accurate but the Group assumes no responsibility for its accuracy or completeness, any error in or omission from it or for any use made of it. Users of this data sheet should check for themselves the Information and the suitability of the products for their purpose and not make any assumptions based on information included or omitted. Liability for loss or damage resulting from any reliance on the Information or use of it (including liability resulting from negligence or where the Group was aware of the possibility of such loss or damage arising) is excluded. This will not operate to limit or restrict the Group's liability for death or personal injury resulting from its negligence. Multicomp is the registered trademark of the Group. © Premier Farnell Limited 2016.

www.element14.com www.farnell.com www.newark.com

