# Product datasheet Characteristics

## ZB5AVBG1

white light block with body/fixing collar integral LED 24...120V



#### Main

Range of product	Harmony XB5	
Product or component type	Complete body/light block assembly	
Device short name	ZB5	
Fixing collar material	Plastic	
Sale per indivisible quantity	1	
Connections - terminals	Screw clamp terminals : <= 2 x 1.5 mm² with cable end conforming to EN 60947-1 Screw clamp terminals : >= 1 x 0.22 mm² without cable end conforming to EN 60947-1	
Light source	Protected LED	
Bulb base	Integral LED	
Light source colour	White	
Light source colour	White	_

## Complementary

CAD overall width	30 mm
CAD overall height	42 mm
CAD overall depth	32 mm
Terminals description ISO n°1	(X1-X2)PL
Product weight	0.022 kg
Tightening torque	0.81.2 N.m conforming to EN 60947-1
Shape of screw head	Cross Philips no 1 Cross pozidriv No 1 Slotted flat Ø 4 mm Slotted flat Ø 5.5 mm
[Ui] rated insulation voltage	600 V (degree of pollution: 3) conforming to EN 60947-1
[Uimp] rated impulse withstand voltage	6 kV conforming to EN 60947-1
Signalling type	Steady
[Us] rated supply voltage	24120 V AC/DC, 50/60 Hz
Supply voltage limits	19.2132 V DC 21.6132 V AC
Service life	100000 h at rated voltage and 25 °C

Surge withstand	1 kV conforming to IEC 61000-4-5
Environment	
Protective treatment	TH
Ambient air temperature for storage	-4070 °C
Ambient air temperature for operation	-4070 °C
Class of protection against electric shock	Class II conforming to IEC 60536
Standards	UL 508

EN/IEC 60947-1 EN/IEC 60947-5-1 CSA C22.2 No 14 JIS C 4520 EN/IEC 60947-5-4

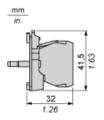
Product certifications	CSA		
	LROS (Lloyds register of shipping)		
	DNV		
	GL		
	RINA		
	BV		
	UL listed		
Vibration resistance	5 gn (f = 2500 Hz) conforming to IEC 60068-2-6		
Shock resistance	30 gn (duration = 18 ms) for half sine wave acceleration conforming to IEC 60068-2-27		
	50 gn (duration = 11 ms) for half sine wave acceleration conforming to IEC 60068-2-27		
Resistance to fast transients	2 kV conforming to IEC 61000-4-4		
Resistance to electromagnetic fields	10 V/m conforming to IEC 61000-4-3		
Resistance to electrostatic discharge	6 kV on contact (on metal parts) conforming to IEC 61000-2-6		
· ·	8 kV in free air (in insulating parts) conforming to IEC 61000-2-6		
Electromagnetic emission	Class B conforming to IEC 55011		

Contractual warranty	
Warranty period	18 months

# Product datasheet Dimensions Drawings

## ZB5AVBG1

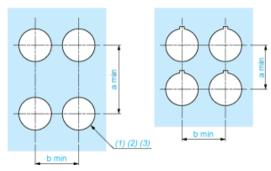
## **Dimensions**



## ZB5AVBG1

Panel Cut-out for Pushbuttons, Switches and Pilot Lights (Finished Holes, Ready for Installation)

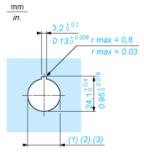
Connection by Screw Clamp Terminals or Plug-in Connectors or on Printed Circuit Board



- Diameter on finished panel or support (1)
- For selector switches and Emergency stop buttons, use of an anti-rotation plate type ZB5AZ902 is recommended.  $\varnothing$ 22.5 mm recommended ( $\varnothing$ 22.3  $_0$   $^{+0.4}$ ) /  $\varnothing$ 0.89 in. recommended ( $\varnothing$ 0.88 in.  $_0$   $^{+0.016}$ )

Connections	a in mm	a in in.	b in mm	b in in.
By screw clamp terminals or plug-in connector	40	1.57	30	1.18
By Faston connectors	45	1.77	32	1.26
On printed circuit board	30	1.18	30	1.18

#### **Detail of Lug Recess**



- Diameter on finished panel or support
- For selector switches and Emergency stop buttons, use of an anti-rotation plate type ZB5AZ902 is recommended.  $\emptyset$ 22.5 mm recommended ( $\emptyset$ 22.3  $_0$   $^{+0.4}$ ) /  $\emptyset$ 0.89 in. recommended ( $\emptyset$ 0.88 in.  $_0$   $^{+0.016}$ )