Ultra Fast Recitifiers



RoHS Compliant



Features

- Low Cost
- · Diffused junction
- · Ultra fast switching for high efficiency
- · Low reverse leakage current
- · Low forward voltage drop
- · High current capability.
- The plastic material carries UL recognition 94V-0

Specifications

Reverse Voltage : 50 to 1,000 Volts Forward Current : 1 Amperes

Mechanical Data

Case : JEDEC DO-27 moulded plastic
Polarity : Colour band denotes cathode
Weight : 0.012 ounces, 0.34 grams

Mounting Position : Any

Maximum Ratings and Electrical Characteristics

Rating at 25°C ambient temperature unless otherwise specified. Single phase, half wave, 60Hz, resistive or inductive load. For capacitive load, derate current by 20%

Characteristics	Sym- bol	UF4001	UF4002	UF4003	UF4004	UF4005	UF4006	UF4007	UF4008	Unit
Max. Recurrent Peak Reverse Voltage	VRRM	50	100	200	300	400	600	800	1000	
Max. RMS Voltage	VRMS	35	70	140	210	280	420	560	700	V
Max. DC Blocking Voltage	V DC	50	100	200	300	400	600	800	1000	
Max. Average Forward Rectified Current 0.375" (9.5mm) Lead Lengths @ T _A =50°C	I(AV)		1							А
Bakelite Peak Forward Surge Current 8.3ms Single Half Sine- Wave Super Imposed on Rated Load(JEDEC Method)	İFSM		30						Α	
Peak Forward Voltage at 2A DC (Note 1)	VF	1			1.3	1.7			V	
Max. DC Reverse Current @ TJ=25°C at Rated DC Bolcking Voltage @ TJ=100°C	lr	5 100					μА			

Newark.com/multicomp-pro Farnell.com/multicomp-pro Element14.com/multicomp-pro



Ultra Fast Recitifiers

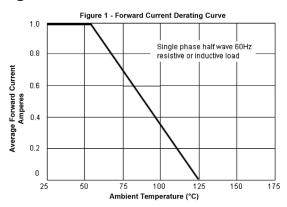


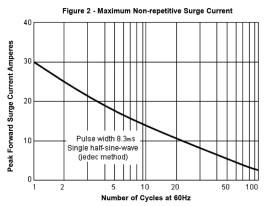
Characteristics	Sym- bol	UF4001	UF4002	UF4003	UF4004	UF4005	UF4006	UF4007	UF4008	Unit
Max. Reverse Recovery Time (Note 1)	Trr	50			75			nS		
Typical Junction Capacitance (Note 1)	Сл	20				10			pF	
Typical Thermal Resistance (Note 2)	RөJA	25					°C/W			
Operating Temperature Range	TJ	-55 to +125					°C			
Storage Temperature Range	Тѕтс	-55 to +150				°C				

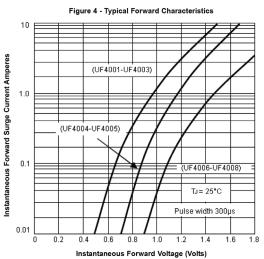
Notes:

- 1. Measured with IF=0.5A, CIR=1A, CIRR=0.25A
- 2. Measured at 1MHz and applied reverse voltage of 4V DC.
- 3. Thermal resistance junction to ambient.

Rating and Characteristic Curves







Newark.com/multicomp-pro Farnell.com/multicomp-pro Element14.com/multicomp-pro

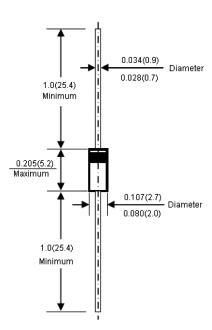


Ultra Fast Recitifiers



Diagram





Dimensions: Inches (Millimetres)

Part Number Table

Description	Part Number		
	UF4001		
	UF4002		
	UF4003		
Ultra Fast Recitifiers	UF4004		
Ullia Fast Recitillers	UF4005		
	UF4006		
	UF4007		
	UF4008		

Important Notice: This data sheet and its contents (the "Information") belong to the members of the AVNET group of companies (the "Group") or are licensed to it. No licence is granted for the use of it other than for information purposes in connection with the products to which it relates. No licence of any intellectual property rights is granted. The Information is subject to change without notice and replaces all data sheets previously supplied. The Information supplied is believed to be accurate but the Group assumes no responsibility for its accuracy or completeness, any error in or omission from it or for any use made of it. Users of this data sheet should check for themselves the Information and the suitability of the products for their purpose and not make any assumptions based on information included or omitted. Liability for loss or damage resulting from any reliance on the Information or use of it (including liability resulting from negligence or where the Group was aware of the possibility of such loss or damage arising) is excluded. This will not operate to limit or restrict the Group's liability for death or personal injury resulting from its negligence. Multicomp Pro is the registered trademark of Premier Farnell Limited 2019.

Newark.com/multicomp-pro Farnell.com/multicomp-pro Element14.com/multicomp-pro

