


Data brief

ASM330LHHX adapter board for a standard DIL 24 socket



Features

- Complete ASM330LHHX pinout for a standard DIL 24 socket
- Fully compatible with the STEVAL-MKI109V3 motherboard
- · RoHS compliant

Description

The STEVAL-MKI212V1 is an adapter board designed to facilitate the evaluation of MEMS devices in the ASM330LHHX product family. The board offers an effective solution for fast system prototyping and device evaluation directly within the user's own application.

The STEVAL-MKI212V1 can be plugged into a standard DIL 24 socket. The adapter provides the complete ASM330LHHX pinout and comes ready-to-use with the required decoupling capacitors on the VDD power supply line.

This adapter is supported by the STEVAL-MKI109V3 motherboard, which includes a high-performance 32-bit microcontroller functioning as a bridge between the sensor and a PC, on which it is possible to use the downloadable graphical user interface (Unico-GUI), or dedicated software routines for customized applications.

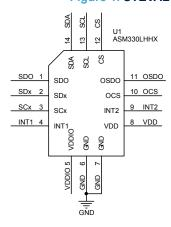
The adapter board can also be plugged into the X-NUCLEO-IKS01A2, X-NUCLEO-IKS01A3, and X-NUCLEO-IKS01A1 expansion boards using the Unicleo-GUI.

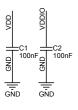
Product summary		
ASM330LHHX adapter board for a standard DIL24 socket	STEVAL- MKI212V1	
Automotive 6-axis inertial module: 3D accelerometer and 3D gyroscope	ASM330LHHX	
MEMS adapter motherboard based on the STM32F401VE	STEVAL- MKI109V3	
Motion MEMS and microphone MEMS expansion board for STM32 Nucleo	X-NUCLEO- IKS02A1	
Applications	Automotive Motor Control	

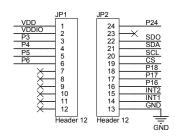


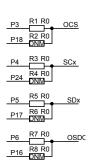
1 Schematic diagrams

Figure 1. STEVAL-MKI212V1 circuit schematic









DB4685 - Rev 1 page 2/5



2 Board versions

Table 1. STEVAL-MKI212V1 versions

PCB version	Schematic diagrams	Bill of materials
STEVAL\$MKI212V1A (1)	STEVAL\$MKI212V1A schematic diagrams	STEVAL\$MKI212V1A bill of materials

^{1.} This code identifies the STEVAL-MKI212V1 evaluation board first version. It is printed on the board PCB.

DB4685 - Rev 1 page 3/5



Revision history

Table 2. Document revision history

Date	Revision	Changes
04-Apr-2022	1	Initial release.

DB4685 - Rev 1 page 4/5



IMPORTANT NOTICE - READ CAREFULLY

STMicroelectronics NV and its subsidiaries ("ST") reserve the right to make changes, corrections, enhancements, modifications, and improvements to ST products and/or to this document at any time without notice. Purchasers should obtain the latest relevant information on ST products before placing orders. ST products are sold pursuant to ST's terms and conditions of sale in place at the time of order acknowledgment.

Purchasers are solely responsible for the choice, selection, and use of ST products and ST assumes no liability for application assistance or the design of purchasers' products.

No license, express or implied, to any intellectual property right is granted by ST herein.

Resale of ST products with provisions different from the information set forth herein shall void any warranty granted by ST for such product.

ST and the ST logo are trademarks of ST. For additional information about ST trademarks, refer to www.st.com/trademarks. All other product or service names are the property of their respective owners.

Information in this document supersedes and replaces information previously supplied in any prior versions of this document.

© 2022 STMicroelectronics - All rights reserved

DB4685 - Rev 1 page 5/5