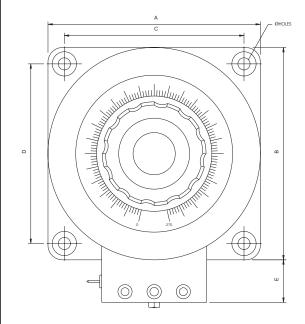
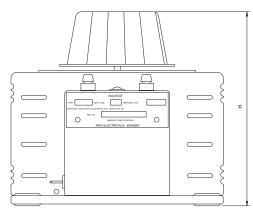
## Multicomp Variac Auto Transformer





	T .				`
(	1)1m	ensions	are	1n	mm)

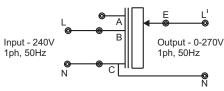
TYPE	A	В	C	D	E	Н	Ø	Approx Wt. in (Kg)
4P-1	175	175	146	146	35	160	10	6.850
6P-1	175	175	146	146	35	160	10	7.750
8P-1	175	175	146	146	35	180	10	8.900
10P-1	175	175	146	146	35	180	10	10.100
15P-1	225	225	176	176	40	190	10	15.500
20P-1	225	225	176	176	40	190	10	17.000
28P-1	300	300	238	238	60	225	13	25.000

## **Installation and Safety Instructions**

- 1. Installation, commissioning and maintenance should only be carried out by suitably qualified personal.
- 2. Read all of the Instructions before you use the Transformer.
- 3. The input must always be applied across the appropriate Terminals.

  Never connect the Variac Auto Transformer in series with the load.
- 4. The Variac Auto Transformer should be properly earthed using the earth stud or earth terminal.
- Variable Transformer Operate at mains Voltage.
   DO NOT EXCEED THE MAXIMUM VOLTAGE AND CURRENT RATING
- 6. This Transformer is not designed to provide mains isolation.
- 7. Please note that when connected to the elctrical supply the terminal brushes and track surface are at mains Voltage which is potentially lethal.
- 8. The Carbon brush should be inspected for damage or wear, faulty over worn brushes will result in damaging the windings.





**CONNECTION ARRANGEMENT**