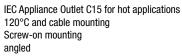
#### IEC Connector C15 for hot conditions 120°C, Rewireable, Angled







Example with assembled cable

120° C

See below:

**Approvals and Compliances** 

#### **Description**

- Cord Connectors (Rewireable) : Screw-on mounting
- 1 Function:
- Connector , Pin temperature 120 °C , Protection class I
- Cable

#### References

Substitute for type 8111

pdf data sheet, html datasheet, General Product Information, Approvals, Distributor-Stock-Check, Accessories, Detailed request for product

	Data

10A / 250 VAC; 50 Hz
15A / 250 VAC; 60 Hz
> 2 kVAC between L-N > 2 kVAC between L/N-PE (1 min/50 Hz)
-25 °C to 120 °C
Suitable for appliances with protection class I acc. to IEC 61140
Cable
Thermoplastic, black, UL 94V-0

Appliance inlet/-outlet	C15 acc. to IEC 60320-1
	UL 498, CSA C22.2 no. 42 (for hot con-
	ditions) pin-temperature 120 °C, 10 A,
	Protection Class I

### **Approvals and Compliances**

Detailed information on product approvals, code requirements, usage instructions and detailed test conditions can be looked up in Details about Approvals

SCHURTER products are designed for use in industrial environments. They have approvals from independent testing bodies according to national and international standards. Products with specific characteristics and requirements such as required in the automotive sector according to IATF 16949, medical technology according to ISO 13485 or in the aerospace industry can be offered exclusively with customer-specific, individual agreements by SCHURTER.

#### **Approvals**

The approval mark is used by the testing authorities to certify compliance with the safety requirements placed on electronic products. Approval Reference Type: 4784

Approval Logo	Certificates	Certification Body	Description
<b>₽</b> E	VDE Approvals	VDE	VDE Certificate Number: 40031778
c UL us	UL Approvals	UL	UL File Number:

#### **Product standards**

Product standards that are referenced

Organization	Design	Standard	Description
<u>IEC</u>	Designed according to	IEC 60320-1	Appliance couplers for household and similar general purposes
<u>IEC</u>	Designed according to	IEC 60320-1	Appliance couplers for household and similar general purposes
(UL)	Designed according to	UL 498	Standard for Attachment Plugs and Receptacles
GR Group	Designed according to	CSA C22.2 no. 42	General Use Receptacles, Attachment Plugs, and Similar Wiring Devices

## **Application standards**

Application standards where the product can be used

Organization	Design	Standard	Description
<u>IEC.</u>	Designed for applications acc.	IEC/UL 62368-1	Audio/video, information and communication technology equipment - Part 1: Safety requirements

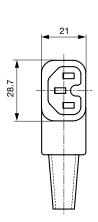
## Compliances

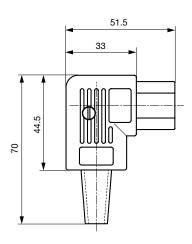
The product complies with following Guide Lines

Identification	Details	Initiator	Description
C€	CE declaration of conformity	SCHURTER AG	The CE marking declares that the product complies with the applicable requirements laid down in the harmonisation of Community legislation on its affixing in accordance with EU Regulation 765/2008.
UK CA	UKCA declaration of conformity	SCHURTER AG	The UKCA marking declares that the product complies with the applicable requirements laid down in the British Amendment of Regulation (EC) 765/2008.
ROHS	RoHS	SCHURTER AG	Directive RoHS 2011/65/EU, Amendment (EU) 2015/863
<b>5</b>	China RoHS	SCHURTER AG	The law SJ $/$ T 11363-2006 (China RoHS) has been in force since 1 March 2007. It is similar to the EU directive RoHS.
REACH	REACH	SCHURTER AG	On 1 June 2007, Regulation (EC) No 1907/2006 on the Registration, Evaluation, Authorization and Restriction of Chemicals 1 (abbreviated as "REACH") entered into force.

# Dimensions [mm]

4784





#### **All Variants**

Color	Recommended cable diameter	Max. wire size	L = Length of cable guard	Order Number	_
black	8.5 mm	3 x 1 mm <sup>2</sup> / 3 x 18 AWG	-	4784.0000	
black	10 mm	3 x 2.1 mm <sup>2</sup> / 3 x 14 AWG	-	4784.0100	

Most Popular.

Availability for all products can be searched real-time:https://www.schurter.com/en/Stock-Check/Stock-Check-SCHURTER



Color Recommended cable diameter Max. wire size	L = Length of cable guard	Order Number
---	---------------------------	--------------

Max. torque for screws: Terminals: 0.5 Nm, Cable clamps: 0.3 Nm, Cover: 0.3 Nm  $\,$ 

|--|

100 Pcs

#### **Mating Inlets/Plugs**

#### Category / Description

#### Appliance Inlet Overview complete



6110-3, Mounting: Screw, Solder / Quick Connect, Appliance Inlet: IEC C16	6110-3
6110-4, Mounting: Snap-in, Solder / Quick Connect, Appliance Inlet: IEC C16	6110-4
6100-3, Mounting: Screw, Solder / Quick Connect, Appliance Inlet: IEC C14	6100-3
6100-4, Mounting: Snap-in, Solder / Quick Connect, Appliance Inlet: IEC C14	6100-4
6102-3, Mounting: Screw, Solder / Quick Connect, Appliance Inlet: IEC C18	6102-3



## Distribution Unit Overview complete

0712-PQ, Mounting: Snap-in, Front Side, Solder terminal (4.8 x 0.8 mm), 1x Appliance Outlet: IEC F	0712
4741, Mounting: 2x Appliance Outlet: IEC F	4741
4747, Mounting: 4x Appliance Outlet: IEC F	4747
4740, Mounting: 6x Appliance Outlet: IEC F	4740

# IEC Inlet Filter Overview complete



GRF2, Mounting: Rear Side, With EMC-shield and without line filter, 10 A, Plug Connector, Appliance Inlet: IEC C14, Suitable for appliances with protection class I	GRF2
5110, Mounting: Screw, Front Side, Filter: Standard and Medical Version, Without fuse holder: 10 A, Thermoplastic Appliance Inlet: IEC C14, prewired, Suitable for appliances with protection class I	5110
KFS, Mounting: Screw, Front Side, Filter: Standard version, Without fuse holder: 10 A, Appliance Inlet: IEC C14, pre- wired	KFS

#### Plug Overview complete



4732, Mounting: Power Cord, Plug: IEC E, Cable	4732
4735, Mounting: Power Cord, Plug: IEC E, Cable	4735
9009, Mounting: Plug: IEC E, Screw clamps	9009
4733, Mounting: Power Cord, Plug: IEC E, Cable	4733
4736, Mounting: Power Cord, Plug: IEC E, Cable	4736

#### Category / Description

#### Power Entry Module Overview complete



DF11, Mounting: Screw, Rocker switch: non-illuminated or illuminated 2-pole, Quick connect terminals 6.3 x 0.8 mm, Appliance Inlet: IEC C14, Without fuse holder: Suitable for appliances with protection class I or II 0 DF11, Mounting: Screw, Quick connect terminals 6.3 x 0.8 mm, Without fuse holder: Rocker switch, non-illuminated or illuminated, 2-pole, Appliance Inlet: IEC C14, 250 VAC, prewired, Suitable for appliances with protection class I or II 0 DF11, Power Entry ModuleC14, 55°C, version: L. N: ground:: fuseholder: color: design: dimension S: features: 0 DF11, Mounting: Snap-in/screw-on, Appliance Inlet: IEC C14, Without fuse holder:: black, Suitable for appliances with protection class I or II 0 DF11, Mounting: Snap-in/screw-on, mm, Without fuse holder:: IEC C14, Circuit Breakers TA45, A, non-illuminated, Protection class I or II 0 DF11, Mounting: Snap-in/screw-on, mm, Without fuse holder:: IEC Suitable for appliances with protection class I or II 0 DF11, Mounting: Snap-in/screw-on, mm, Without fuse holder:: IEC Suitable for appliances with protection class I or II 0 DF11, Mounting: Snap-in/screw-on, mm, Without fuse holder:: IEC Suitable for appliances with protection class I or II 0 DF11, Mounting: Snap-in/screw-on, mm, Without fuse holder:: IEC Suitable for appliances with protection class I or II 0 DF11, Mounting: Snap-in/screw-on, mm, Without fuse holder:: IEC Suitable for appliances with protection class I or II 0 DF11, Mounting: Snap-in/screw-on, mm, Without fuse holder:: IEC Suitable for appliances with protection class I or II 0 DF11, Mounting: Snap-in/screw-on, mm, Without fuse holder:: IEC Suitable for appliances with protection class I or II 0 DF11, Mounting: Snap-in/screw-on, mm, Without fuse holder:: IEC Suitable for appliances with protection class I or II 0 DF11, Mounting: Snap-in/screw-on, mm, Without fuse holder:: IEC Suitable for appliances with protection class I or II 0 DF11, Mounting: Snap-in/screw-on, mm, Without fuse holder:: IEC Suitable for appliances with protection class I or

DD11, Mounting: Screw-on mounting, Rocker switch: non-illuminated or illuminated 2-pole, Quick connect terminals
4.8 x 0.8 mm, Appliance Inlet: IEC C14, With or without protection cover, Fuseholder: 1-/2-pole, Suitable for appliances

DD11
with protection class I

DD21, Mounting: Screw-on mounting Rear Side, Rocker switch: non-illuminated or illuminated 2-pole, additional quick connect  $4.8 \times 0.8 \text{ mm}$  Appliance Inlet: IEC C14, Fuseholder: 1-/2-pole

DC11, Mounting: Screw, Rocker switch: non-illuminated or illuminated 1-/2-pole, Quick connect terminals  $4.8 \times 0.8$  mm, Appliance Inlet: IEC C14, Without fuse holder: Suitable for appliances with protection class I or II

KEB2, Mounting:Screw, Quick connect terminals  $4.8 \times 0.8$  mm, Without fuse holder: Rocker switch, non-illuminated or illuminated, 2-pole, Appliance Inlet: IEC C14, 250 VAC, prewired, Suitable for appliances with protection class I

#### Power Entry Module with line filter Overview complete



DG12, Mounting: Screw, 8 mm, 15 A, prewired, Standard and Medical Version, Appliance Inlet: IEC C14 C18, Circuit
Breakers TA35: DG12, Suitable for appliances with protection class I or II

DD14, Mounting: Screw-on mounting, Front Side, Filter, Standard and Medical Version, Fuseholder:1-/2-pole, 10 A,

DD14

Rocker switch: 2-pole, non-illuminated Appliance Inlet: IEC C14, prewired

KFB1, Mounting: Screw, Front Side, Filter: Standard version, Without fuse holder: 10 A, Rocker switch: 1-pole, Appli-

ance Inlet: IEC C14, prewired

KFB2, Mounting: Screw, Front Side, Filter: Standard and Medical Version, Without fuse holder: 10 A, Rocker switch:
2-pole, Appliance Inlet: IEC C14, prewired

DC12, Mounting: Screw, Front-/Rear-Side, Filter, Standard and Medical Version, Without fuse holder:10 A, Rocker switch: 1-/2-pole, non-illuminated or illuminated Appliance Inlet: IEC C14, prewired

•••

KFB1

KFB2

DC12

DC11

KEB2