TE Internal #: 1734709-2

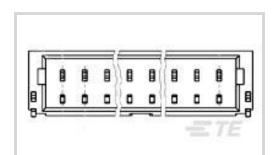
TE Internal Description: 1.0 WTB HDR SR RA 2 POS

AMP HPI 1.0 mm Headers

View on TE.com >



Connectors > PCB Connectors > PCB Headers & Receptacles > AMP HPI 1.0 mm Headers



Connector System: Wire-to-Board

Number of Positions: 2

Number of Rows: 1

Centerline (Pitch): 1 mm [.039 in]
PCB Mount Orientation: Right Angle

All AMP HPI 1.0 mm Headers (0)

Features

Product Type Features

Connector System	Wire-to-Board
Header Type	Fully Shrouded
Sealable	No
Connector & Contact Terminates To	Printed Circuit Board
PCB Connector Assembly Type	PCB Mount Header

Configuration Features

Connector Contact Load Condition	Fully Loaded
Number of Positions	2
Number of Rows	1
PCB Mount Orientation	Right Angle

Electrical Characteristics

Operating Voltage 50 VAC

Body Features

Primary Product Color	Natural	
Timaly Troduct Color	1 40.001 01	

Contact Features

PCB Contact Termination Area Plating Material Thickness	3.048 μm[120 μin]
Contact Layout	Inline
Mating Tab Width	.49 mm[.019 in]



Mating Tab Thickness	.2 mm[.008 in]
PCB Contact Termination Area Plating Material Finish	Matte
Contact Mating Area Plating Material Finish	Matte
PCB Contact Termination Area Plating Material	Tin
Contact Base Material	Phosphor Bronze
Contact Mating Area Plating Material	Nickel
Contact Type	Pin
Contact Current Rating (Max)	.8 A
ermination Features	
Rectangular Termination Post & Tail Thickness	.2 mm[.008 in]
Rectangular Termination Post & Tail Width	.3 mm[.012 in]
Termination Post & Tail Length	.7 mm[.028 in]
Termination Method to Printed Circuit Board	Surface Mount
Mechanical Attachment	
Mating Alignment Type	Polarization
Mating Retention	Without
PCB Mount Retention Type	Solder Peg
Connector Mounting Type	Board Mount
Mating Alignment	With
PCB Mount Alignment	Without
PCB Mount Retention	With
Housing Features	
Housing Material	PA 9T GF
Centerline (Pitch)	1 mm[.039 in]
Dimensions	
Connector Length	4.3 mm[.169 in]
Connector Height	2.9 mm[.114 in]
Connector Width	4.95 mm[.195 in]
Jsage Conditions	
Operating Temperature Range	-55 – 105 °C[-67 – 221 °F]
Operation/Application	
Circuit Application	Signal



Industry Standards

UL Flammability Rating	UL 94V-0
Packaging Features	
Packaging Quantity	1500
Packaging Type	Reel

Product Compliance

For compliance documentation, visit the product page on TE.com>

EU RoHS Directive 2011/65/EU	Compliant
EU ELV Directive 2000/53/EC	Compliant
China RoHS 2 Directive MIIT Order No 32, 2016	No Restricted Materials Above Threshold
EU REACH Regulation (EC) No. 1907/2006	Current ECHA Candidate List: JUNE 2023 (235) Candidate List Declared Against: JAN 2023 (233) Does not contain REACH SVHC
Halogen Content	Not Low Halogen - contains Br or Cl > 900 ppm.
Solder Process Capability	Reflow solder capable to 260°C

Product Compliance Disclaimer

This information is provided based on reasonable inquiry of our suppliers and represents our current actual knowledge based on the information they provided. This information is subject to change. The part numbers that TE has identified as EU RoHS compliant have a maximum concentration of 0.1% by weight in homogenous materials for lead, hexavalent chromium, mercury, PBB, PBDE, DBP, BBP, DEHP, DIBP, and 0.01% for cadmium, or qualify for an exemption to these limits as defined in the Annexes of Directive 2011/65/EU (RoHS2). Finished electrical and electronic equipment products will be CE marked as required by Directive 2011/65/EU. Components may not be CE marked. Additionally, the part numbers that TE has identified as EU ELV compliant have a maximum concentration of 0.1% by weight in homogenous materials for lead, hexavalent chromium, and mercury, and 0.01% for cadmium, or qualify for an exemption to these limits as defined in the Annexes of Directive 2000/53/EC (ELV). Regarding the REACH Regulation, the information TE provides on SVHC in articles for this part number is based on the latest European Chemicals Agency (ECHA) 'Guidance on requirements for substances in articles' posted at this URL: https://echa.europa.eu/guidance-documents/guidance-on-reach

Compatible Parts





TE Part # 1734597-1

1.0 WTB Terminal, Receptacle



TE Part # 1470364-2 1.0MM W T B RECPT,2POS HOUSING




Customers Also Bought



TE Part #5747840-5 HD-20 PLUG RA .318 FMS BD-LK S



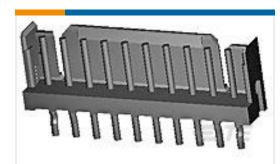
TE Part #3-338309-2 9POS.HD20 PLUG ASSY



TE Part #5499910-1 A/L UNIV HDR 10P VERT SHT LAT



TE Part #292132-7 CT 2mm Post Header Asmbly: Box V DIP



TE Part #292161-9 CT P/HDR ASSY V 9P W/KINK NAT



TE Part #292228-8

1.5 MINI CT SGL H SMT W/O BOSS



TE Part #5-2176305-8 RP 1E 0.1W 422R 0.1% 25PPM 5K RL



TE Part #2-292173-9 CT BOX HDR H SMT 9P O/TAPE BLA



Documents

Product Drawings

1.0 WTB HDR SR RA 2 POS

English

CAD Files

Customer View Model ENG_CVM_CVM_1734709-2_B.2d_dxf.zip

English

3D PDF



3D

Customer View Model

ENG_CVM_CVM_1734709-2_B.3d_igs.zip

English

Customer View Model

ENG_CVM_CVM_1734709-2_B.3d_stp.zip

English

By downloading the CAD file I accept and agree to the **Terms and Conditions** of use.

Datasheets & Catalog Pages

HPI Connectors QRG

English

Product Specifications

Application Specification

English

Product Environmental Compliance

Product Compliance Document

English

Product Compliance Document

English