





FORK SENSORS



## Ordering information

Туре	Part no.
WF15-40B416	6028452

Other models and accessories -> www.sick.com/WF

Illustration may differ



### Detailed technical data

#### Features

Functional principle	Fork sensor
Functional principle detail	Optical detection principle
Dimensions (W x H x D)	10 mm x 45 mm x 57 mm
Fork width	15 mm
Fork depth	42 mm
Minimum detectable object (MDO)	0.2 mm
Light source	LED, infrared
Wave length	850 nm
Adjustment	Plus/minus button (Teach-in, sensitivity, light/dark switching, key lock)
Teach-in mode	2-point teach-in
Output function	Light/darkswitching, selectable via button

## Mechanics/electronics

Switching frequency	10 kHz <sup>1)</sup>
Response time	100 µs
Stability of response time	± 20 µs
Jitter	40 µs
Switching output	PNP/NPN
Switching output (voltage)	PNP: HIGH = $U_V \le 2 V / LOW$ approx. 0 V NPN: HIGH = approx. $U_V / LOW \le 2 V$
Switching mode	Light/dark switching
Output current I <sub>max.</sub>	100 mA
Connection type	Male connector M8, 4-pin

<sup>1)</sup> With light/dark ratio 1:1.

<sup>2)</sup> Reference voltage DC 50 V.

<sup>3)</sup> Depending on fork width.

## WF15-40B416 | WF

FORK SENSORS

Protection class	III <sup>2)</sup>
Circuit protection	U <sub>v</sub> connections, reverse polarity protected Output Q short-circuit protected Interference pulse suppression
Enclosure rating	IP65
Weight	Approx. 36 g 160 g <sup>3)</sup>
Housing material	Metal, Aluminum

<sup>1)</sup> With light/dark ratio 1:1.

<sup>2)</sup> Reference voltage DC 50 V.

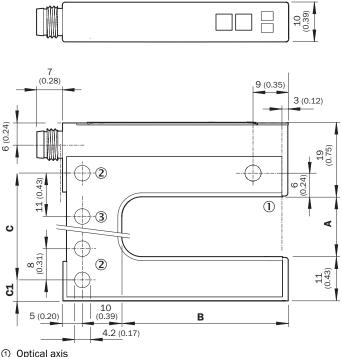
<sup>3)</sup> Depending on fork width.

## Safety-related parameters

MTTFD	97 years
DC <sub>avg</sub>	0 %
Ambient data	
Ambient light immunity	≤ 10,000 lx
Shock load	According to EN 60068-2-27
UL File No.	NRKH.E191603
Classifications	
ECLASS 5.0	27270909
ECLASS 5.1.4	27270909
ECLASS 6.0	27270909
ECLASS 6.2	27270909
ECLASS 7.0	27270909
ECLASS 8.0	27270909
ECLASS 8.1	27270909
ECLASS 9.0	27270909
ECLASS 10.0	27270909
ECLASS 11.0	27270909
ECLASS 12.0	27270909
ETIM 5.0	EC002720
ETIM 6.0	EC002720
ETIM 7.0	EC002720
ETIM 8.0	EC002720
UNSPSC 16.0901	39121528

FORK SENSORS

#### Dimensional drawing (Dimensions in mm (inch))



Dimensions in mm (inch)	
-------------------------	--

	<b>A</b> Fork width	<b>B</b> Fork depth	С	<b>C1</b>
WF2	2	42/59/95	14	5
	(0.08)	(1.65/2.32/3.74)	(0.55)	(0.20)
WF5	5	42/59/95	14	6.5
	(0.20)	(1.65/2.32/3.74)	(0.55)	(0.20)
WF15	15	42/59/95	27	5
	(0.59)	(1.65/2.32/3.74)	(1.06)	(0.20)
WF30	30	42/59/95	42	5
	(1.18)	(1.65/2.32/3.74)	(1.65)	(0.20)
WF50	50	42/59/95	51	16
	(1.97)	(1.65/2.32/3.74)	(2.01)	(0.63)
WF80	80	42/59/95	81	16
	(3.15)	(1.65/2.32/3.74)	(3.19)	(0.63)
WF120	120	42/59/95	121	16
	(4.72)	(1.65/2.32/3.74)	(4.76)	(0.63)

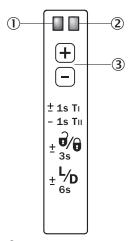
① Optical axis

② Mounting hole, Ø 4.2 mm

③ WF50/80/120 only

### Adjustments

Adjustment: teach-in via plus/minus buttons (WFxx-B416)

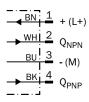


Function signal indicator (yellow), switching output
 Function indicator (red)

③ "+"/"-" buttons and function button

#### **Connection diagram**

Cd-086

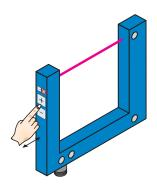


#### Concept of operation

Teach-in via plus/minus buttons (WFxx-B416)

The switching threshold is set automatically. Fine adjustment is possible using the "+"/"-" buttons.

**1.** No object or substrate in the beam path



Press the "+" and "-" buttons together and hold for 1 second. The red function indicator flashes slowly.

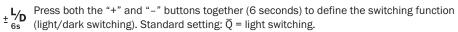
#### Notes

Material speed = 0 (machine at a standstill).

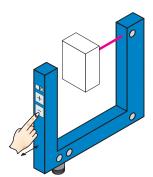


Once teach-in process is complete, the switching threshold can be adjusted at any time using the "+" or "-" button. To make minor adjustments, press the "+" or "-" button once. To configure settings quickly, keep the "+" or "-" button pressed for longer.

 $\pm \frac{1}{3s}$  Press both the "+" and "-" buttons together (3 seconds) to lock the device and prevent unintentional actuation.



2. Object or label in the beam path



Press the "-" button for 1 second. Red function indicator goes out.

FORK SENSORS

#### **Recommended accessories**

Other models and accessories -> www.sick.com/WF

	Brief description	Туре	Part no.		
Plug connecte	Plug connectors and cables				
	<ul> <li>Connection type head A: Female connector, M8, 4-pin, straight, A-coded</li> <li>Connection type head B: Flying leads</li> <li>Signal type: Sensor/actuator cable</li> <li>Cable: 5 m, 4-wire, PVC</li> <li>Description: Sensor/actuator cable, unshielded</li> <li>Application: Zones with chemicals</li> </ul>	YF8U14- 050VA3XLEAX	2095889		
	<ul> <li>Connection type head A: Male connector, M8, 4-pin, straight</li> <li>Description: Unshielded</li> <li>Connection systems: Screw-type terminals</li> <li>Permitted cross-section: 0.14 mm<sup>2</sup> 0.5 mm<sup>2</sup></li> </ul>	STE-0804-G	6037323		

# SICK AT A GLANCE

SICK is one of the leading manufacturers of intelligent sensors and sensor solutions for industrial applications. A unique range of products and services creates the perfect basis for controlling processes securely and efficiently, protecting individuals from accidents and preventing damage to the environment.

We have extensive experience in a wide range of industries and understand their processes and requirements. With intelligent sensors, we can deliver exactly what our customers need. In application centers in Europe, Asia and North America, system solutions are tested and optimized in accordance with customer specifications. All this makes us a reliable supplier and development partner.

Comprehensive services complete our offering: SICK LifeTime Services provide support throughout the machine life cycle and ensure safety and productivity.

For us, that is "Sensor Intelligence."

## WORLDWIDE PRESENCE:

Contacts and other locations -www.sick.com



Online data sheet

