

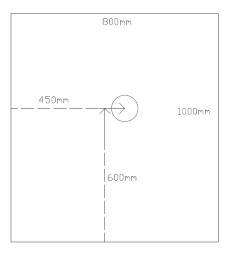
Data Sheet

AS04004MR-N50-WP-2-R

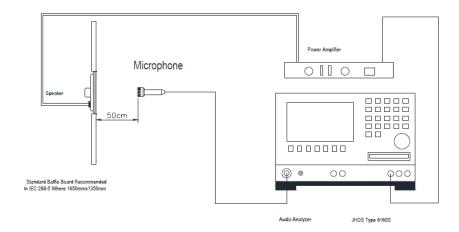
Specifications

Parameters	Values	Units
Rated Input Power	5	Watts
Max Input Power	6	Watts
Impedance	4 ± 15%	Ohms
Sensitivity (SPL @ 1W/50cm)		
(800, 1000, 1200, and 1500 Hz)	84 ± 3	dBA
Distortion (Max @ 1W, 1 kHz)	<5%	
Resonant Frequency	180 ± 20%	Hz
Frequency Range	100 ~ 20,000	Hz
Housing Material	ABS	-
Magnet Material	NdFeB	-
Weight	21.5	Grams
Buzz, Rattle, etc.	Should not be audible with 4.47Vpk sine wave from 150 Hz to 20 kHz	-
Polarity	When positive voltage is applied to the positive terminal, the diaphragm will move outward	-
Ingress Protection Rating	IP65	
Operating Temperature	-30 ∼ +85	°C
Storage Temperature	-30 ∼ +85	°C

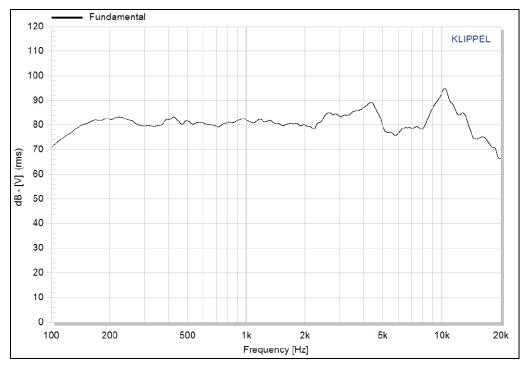
Measurement Method



Test Baffle (speaker mounted in circle)



Frequency Response (measured at 50cm with 1W input power)

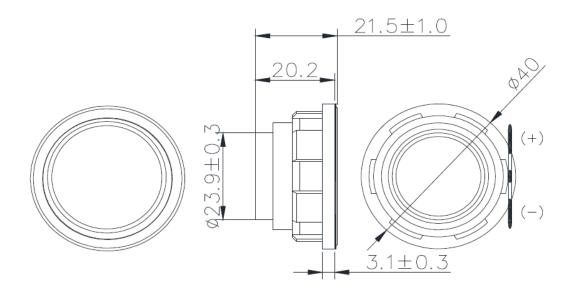


Reliability Testing

Type of Test	Test Specifications		
High Temperature Test	96 hours at +85°C ± 3°C followed by six hours in normal room temperature		
Low Temperature Test	96 hours at -30°C ± 3°C followed by six hours in normal room temperature		
Humidity Test	96 hours at +30°C ± 3°C with relative humidity at 92% to 95% followed by 3 hours in normal room temperature		
Temperature Cycle Testing	The part shall be subjected to 5 cycles using the following procedure:		
	90 ~ 95 % RH		
	25°C 0.5hr 6hrs 0.5hr 5hrs		
Vibration Test	10 to 55 to 10 Hz cycles, 15 minutes per cycle. 2 hours in each axis X, Y, and Z.		
Drop Test	Drop the speakers onto a 40mm thick board 10 times from a height of 75cm.		
Load Test	Pink noise is applied at the speakers rated power for 96 hours at room temperature		

After each test, the speaker's SPL shall be ±3 dB of the original SPL

Dimensions



CONSTRUCTION DETAIL

PART NO.	PART NAME	Q'TY	MATERIAL	REMARK
1	Diaphragm	1	PU+PEI	Black
2	VOICE COIL	1	Paper Cu	
3	Plate	1	SPCC	
4	Magnet	1	NdFeB	N50H
5	PCB Terminal	1	FR4	Big fiberboard
6	Frame	1	ABS	Black

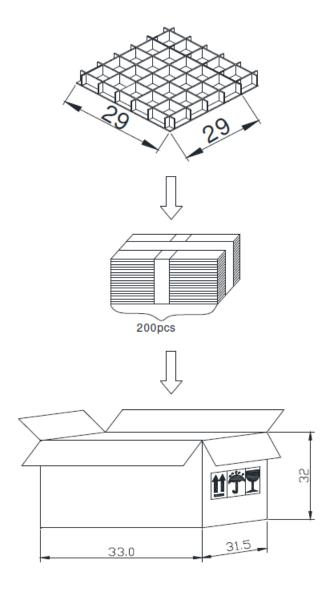
Packaging

25 pcs per tray

8 units per carton

Total:200 pcs per box

Size:33.0*31.5*32cm



This document contains data proprietary to PUI Audio Inc. Any use or reproduction, in any form, without prior written permission of PUI Audio Inc. is prohibited.

©2018, PUI Audio Inc.

Specifications Revisions

Revision	Description	Date
-	Released from Engineering	4/3/2019

Note:

- 1. Unless otherwise specified:
 - A. All dimensions are in millimeters.
 - B. Default tolerances are ± 0.5 mm and angles are $\pm 3^{\circ}$.
- 2. Specifications subject to change or withdrawal without notice.
- 3. This part is RoHS 2011/65/EU Compliant.