

Innovative Service Around the Globe

# DATA SHEET

# SMD 1206 FAST ACTING FUSE JB12F Series

RoHS compliant & Halogen free



YAGEO Circuit Protection
SMD 1206 Fast Acting Fuse

**JB12F Series** 

### **REVISED RECORD SHEET**

REV.#	PAGES	REV.DATE	REVICED CONTENT
A0	1-7	2022-09-05	Initial version
A1	P3;P11	2023-06-21	P11.add disclaimer.P3.revised typical DCR&I <sup>2</sup> t .

2

#### **YAGEO** | Circuit Protection

SMD 1206 Fast Acting Fuse

#### **JB12F Series**

### **JB12F Series DataSheet**

#### Scope

This specification is applicable to over-current protection thick film fuse for 1206 fast acting series produced by YAGEO corporation.

#### Applications

- LCD Displays
- Battery Packs
- Hard Disk Drives

#### Features

- •Small Size,1206 SMD
- Operating temperature -55  $^\circ\!\!\mathbb{C}$  to 125  $^\circ\!\!\mathbb{C}$

File Number

E531845

Ampere Range

0.5A-40A

- Excellent long-term stability
- Halogen Free

**Agency Approval** 

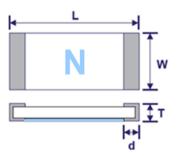
Lead Free

Agency

c SL'us

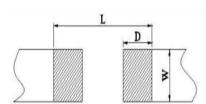
#### Dimensions

Series	L (mm)	W (mm)	T (mm)	d (mm)
JB12F	3.20±0.20	1.60±0.20	0.65±0.20	0.50±0.20



#### **Recommended Land Patterns**

Series	L	W	D	
	(mm)	(mm)	(mm)	
JB12F	4.56	2.03	1.52	



#### Ordering Information

Part Number	Current Rating (A)	Voltage Rating ( Vdc )	Interrupting	Typical DCR ( mΩ )¹	Typical I²t (A²s)²	Marking
JB12F5000R	0.50A			1029	0.008	0.5
JB12F7500R	0.75A			850	0.028	.75
JB12F1001R	1.0A			240	0.095	Н
JB12F1501R	1.5A			125	0.24	K
JB12F2001R	2.0A	2011	63Vdc 50A@63Vdc	80	0.48	N
JB12F2501R	2.5A			38	0.91	0
JB12F3001R	3.0A			32	1.33	Р
JB12F3501R	3.5A	03V0C		25	1.74	R
JB12F4001R	4.0A			20	2.03	S
JB12F5001R	5.0A			13	3.98	Т
JB12F6001R	6.0A			15.5	4.34	F
JB12F7001R	7.0A			11.5	5.26	7
JB12F8001R	8.0A			7.6	7.02	М
JB12F1002R	10A			5.5	12.5	U
JB12F1202R	12A	48Vdc	200A@48Vdc	5	18.4	12

#### YAGEO Circuit Protection

# SMD 1206 Fast Acting Fuse

#### **JB12F Series**

11

JB12F1502R	15A			3.4	22.8	15
JB12F2002R	20A			2.2	32.6	20
JB12F2502R	25A			1.5	48.9	25
JB12F3002R	30A			1.25	63.3	30
JB12F4002R	40A	36Vdc	200A@36Vdc	0.84	120.5	XL

NOTE:1. Measured at≤10% rated current and 25 ℃

2. Nominal Melting I2t measured at 0.001s opening time

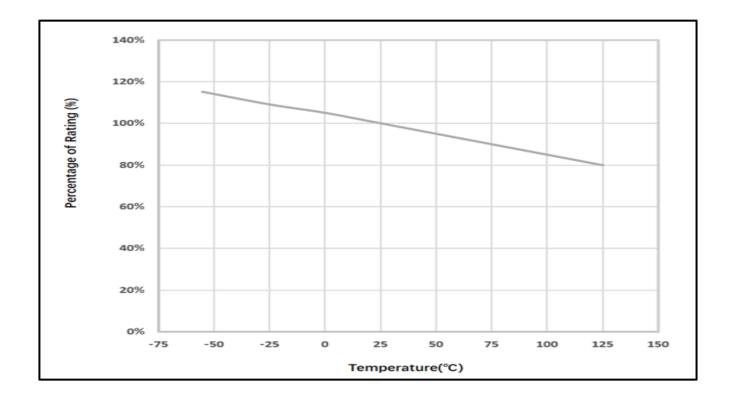
#### **Clearing Time Characteristics**

Rated Current	% of Current Poting	Clearing Time at 25 $^\circ \!$		
	% of Current Rating	Min	Max	
0.5A-40A	100%	4hours	/	
0.5A-5.0A	200%	/	60s	
6.0A-40A	300%	1	3s	

#### Part Number Code Rule

J	В	12	F	1001	R
Product Code	Product Type	Size Type	Fusing Type	Current Rating	Package
J:Fuse	B: Thick Film	12:1206	F: Fast acting	5000:0.5A 1001:1A	R:Tape and Reel B:Bulk

#### **Temperature Derating Curve**

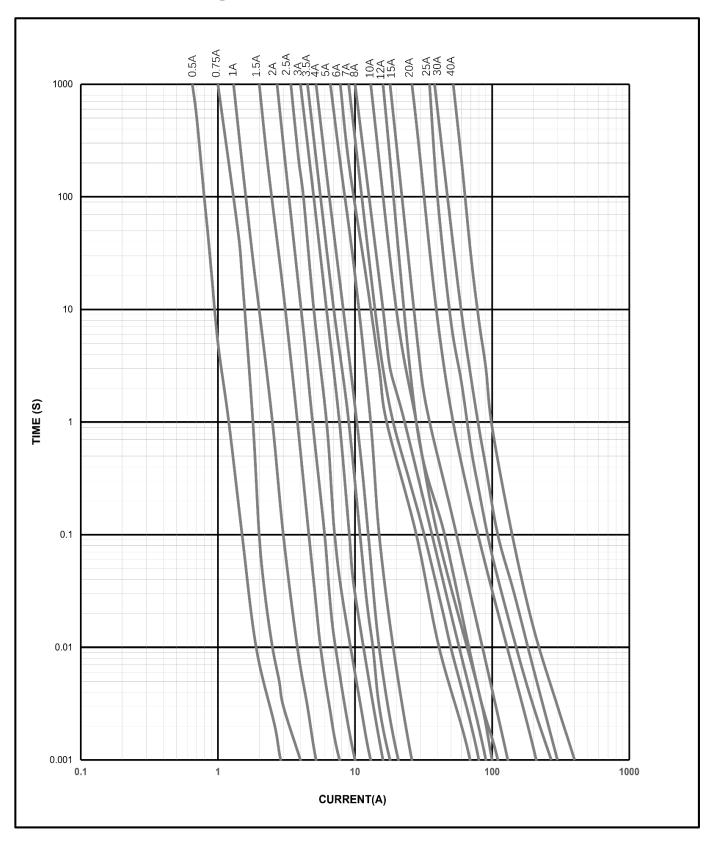


#### **Time & Current Curve**



YAGEO Circuit Protection


# SMD 1206 Fast Acting Fuse



**JB12F Series** 

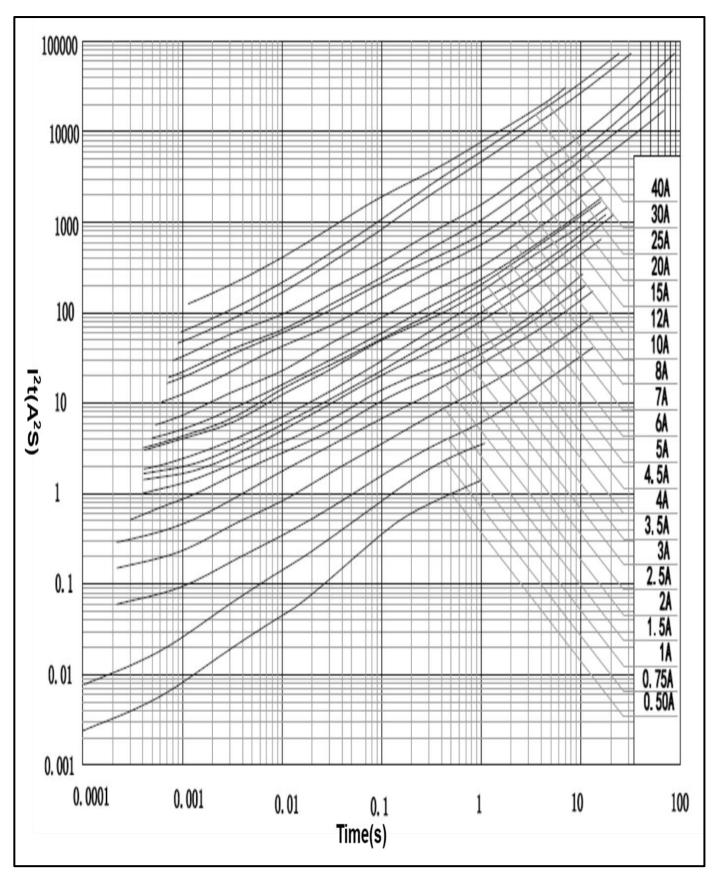
# I<sup>2</sup>t & Time Curve

Product Specification 5



# SMD 1206 Fast Acting Fuse

**JB12F Series** 



#### **Reliability Test Performance**



<u>6</u> 11

# YAGEO Circuit Protection SMD 1206 Fast Acting Fuse

#### **JB12F Series**

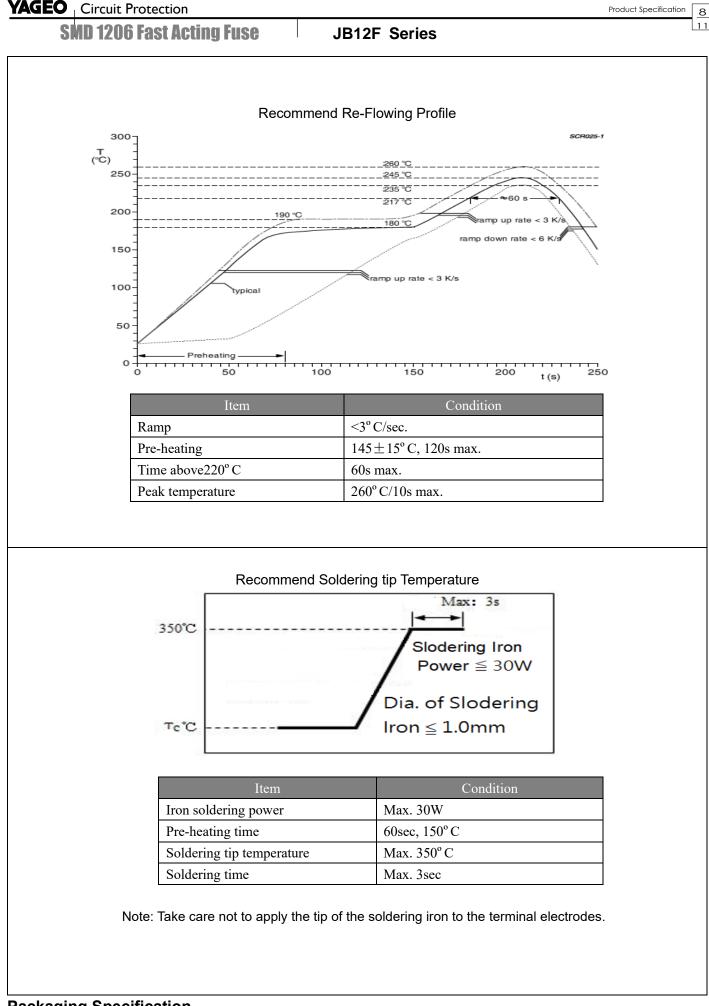
Product Specification	
-----------------------	--

Item	Test condition/ Methods	Performance	Standard
	100% Rated Current	No fusing within 4hr	UL248-14
Time/Current Characteristics	200% Rated Current	0.5A-5.0A : Max:60s	Refer to Clearing time
Time/Current Characteristics10092009200930093009Breaking Capacity0.5A12A- 40A:40A:SolderabilityT=24Resistance to SolderingPre- 	300% Rated Current	6.0A-40A:Max:3s	characteristics
Breaking Capacity	0.5A-10A: 50A@63Vdc 12A-30A: 200A@48Vdc 40A:200A@36Vdc	No a permanent arcing, ignition, bursting	UL248-14
Solderability	T=245℃±5℃,t=5s±0.5s	Cover ≧95%	MIL-STD-202 Method 208
Resistance to Soldering	After immersion into solder, leaving		MIL-STD-202, Method 210F
Thermal Shock	-65℃,15min→25℃,5min→ +125℃,15min ; 100 cycles	$\triangle R$ <10% No crack and damage,	MIL-STD-202, Method 213B
Mechanical Shock	a=100G for 11ms, 5pulses	$\triangle R$ <10% No crack and damage	MIL-STD-202, Method 213B
Vibration	Frequency range:10~15~10Hz/min Vibration amplitude:1.5mm	$\triangle R$ <10% No mechanical damages	MIL-STD-202, Method 201A
Salt Spray 5% salt solution,48hr		△R<10% Legible appearance	MIL-STD-202, Method 101
Board Flex	Bending:1mm, time:60s	$\triangle R$ <15% No mechanical damages	IEC 60127-4

# **Soldering Condition**



<u>7</u> 11



# Packaging Specification

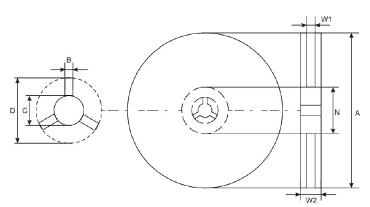
### SMD 1206 Fast Acting Fuse

**JB12F Series** 

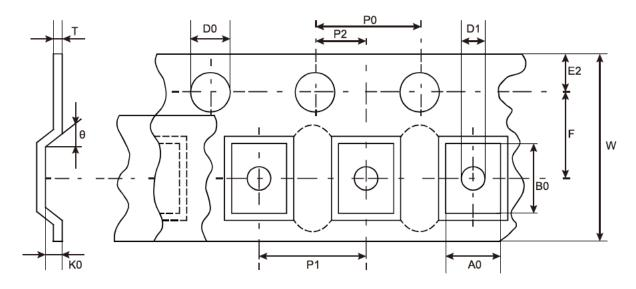
Quantity & Weight

Series	Quantity
JB12F	3000pcs/Reel

Reel & Tape Specification



Series	A	B	C	D	N	W1	W2
	(mm)	(mm)	(mm)	(mm)	(mm)	(mm)	(mm)
JB12F	178±5	1.6 Min.	12.8 Min.	20.8 Min.	58±2	8.4 Min.	12.4 Max.



Series	A0 (mm)	B0 (mm)	D0 (mm)	D1 (mm)	E2 (mm)	F (mm)	K0 (mm)
	1.92±0.10	3.62±0.10	1.50 <sup>+0.1</sup>	1.00 min.	1.75±0.10	3.50±0.05	0.87±0.10
JB12F	P0 (mm)	P1 (mm)	P2 (mm)	T (mm)	W (mm)	<i>θ</i> (mm)	
	4.00±0.10	4.00±0.10	2.00±0.05	0.25±0.05	8.00±0.30	6º max.	

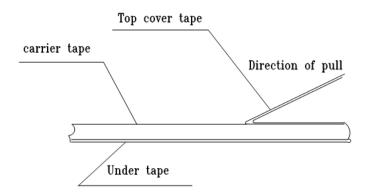
#### Peeling Strength of Seal Tape

The top cover tape is pulled at a speed of 300 mm/min with the angle between the tape during peel and

#### SMD 1206 Fast Acting Fuse

#### **JB12F Series**

the direction of unreeling maintained at 165 to 180 degree as following picture. The peel force of paper carrier tape shall be 0.1N to 0.7N(10 to 70 g)



#### **Storage Conditions**

- Storage Temperature: 10°C~+40°C
- Relative Humidity: ≤75%RH
- Keep away from corrosive atmosphere and sunlight.
- Period of Storage: 2 year.

#### LEGAL DISCLAIMER

YAGEO, its distributors and agents (collectively, "YAGEO"), hereby disclaims any and all liabilities for any errors, inaccuracies or incompleteness contained in any product related information, including but not limited to product specifications, datasheets, pictures and/or graphics. YAGEO may make changes, modifications and/or improvements to product related information at any time and without notice.

YAGEO makes no representation, warranty, and/or guarantee about the fitness of its products for any particular purpose or the continuing production of any of its products. To the maximum extent permitted by law, YAGEO disclaims (i) any and all liability arising out of the application or use of any YAGEO product, (ii) any and all liability, including without limitation special, consequential or incidental damages, and (iii) any and all implied warranties, including warranties of fitness for a particular purpose, non -infringement and merchantability.

YAGEO products are designed for general purpose applications under normal operation and usage conditions. Please contact YAGEO for the applications listed below which require especially high reliability for the prevention of defects which might directly cause damage to the third party's life, body or property: Aerospace equipment (artificial satellite, rocket, etc.), Atomic energy-related equipment, Aviation equipment, Disaster prevention equipment, crime prevention equipment, Electric heating apparatus, burning equipment, Highly public information network equipment, data-processing equipment, Medical devices, Military equipment, Power generation control equipment, Safety equipment, Traffic signal equipment, Transportation equipment and Undersea equipment, or for any other application or use in which the failure of YAGEO products could result in personal injury or death, or serious property damage. Particularly **YAGEO Corporation and its affiliates do not recommend the use of commercial or automotive grade products for high reliability applications or manned space flight.** 

Information provided here is intended to indicate product specifications only. YAGEO reserves all the rights for revising this content without further notification, as long as products are unchanged. Any product change will be announced by PCN.