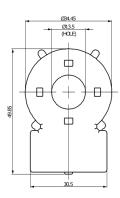
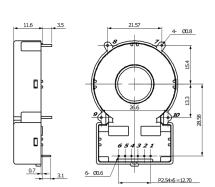


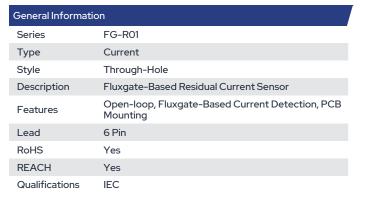
FG-R01-4BA

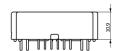
Aliases (USETR014BAA000)

KEMET, FG-R01, Current, Through-Hole, Residual, Open-loop, Fluxgate-Based Current Detection, PCB Mounting









Click here for the 3D model.

Dimensions		
D	34.45mm NOM	
L	30.5mm MAX	
W	49.85mm MAX	
Т	10.9mm MAX	
LL	3.5mm MAX	

Packaging Specifications	
Packaging	Tray, Box
Packaging Quantity	300
Typical Component Weight	20 g

Specifications		
Temperature Range	-40/+105°C	
Voltage DC	2.25 V (PIN3, Analog Output; typical)	
Power Supply Voltage	5 V +/- 5%	
Current	6 mA (MAX; DC Detection), 30 mArms (MAX, 55 Hz; AC Detection)	
Sensitivity	40 V/A (PIN3, AOUT; typical)	
Frequency Range	150 Hz MAX (at -3 dB; PIN3 AOUT)	
Measuring Range	+/-50 mA	
AC Alarm Response Time	60 typical, 250 maximum (ms, @30 mArms); 20 typical, 100 maximum (ms, @60 mArms); 8 typical, 15 maximum (ms, @150 mArms); 7 typical, 10 maximum (ms, > 5 Arms)	
DC Alarm Response Time	280 typical, 1000 maximum (ms, @6 mA); 24 typical, 250 maximum (ms, @60 mA); 6 typical, 15 maximum (ms, @300 mA)	

Statements of suitability for certain applications are based on our knowledge of typical operating conditions for such applications, but are not intended to constitute - and we specifically disclaim - any warranty concerning suitability for a specific customer application or use. This Information is intended for use only by customers who have the requisite experience and capability to determine the correct products for their application. Any technical advice inferred from this Information or otherwise provided by us with reference to the use of our products is given gratis, and we assume no obligation or liability for the advice given or results obtained.