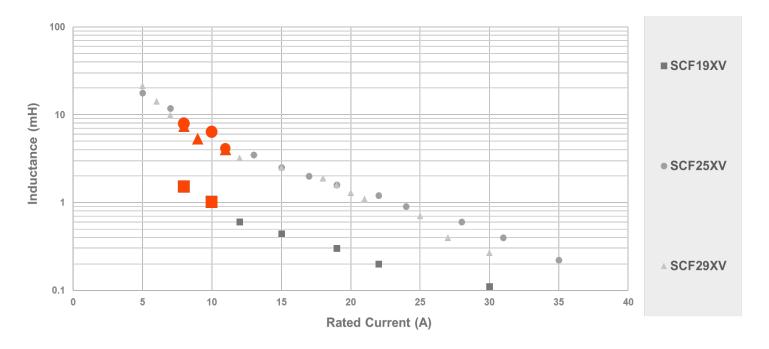
SCF-XV Common Mode Coils, Nanocrystal Core Material, 8 - 11 A, Rated Voltage 1,000 V, AEC-Q200 Automotive Kit



Sample Kit Contents

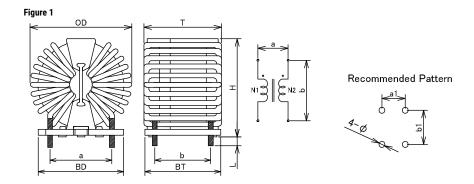
KEMET Part Number	Rated Voltage AC/DC (V)	Rated Current (A)	Inductance 100kHz (mH)	DC Resistance/ Line (mΩ) ±13%	Temperature Rise (K) Maximum	Quantity	Description			
SCF19XV-080-1R0A011JV	1,000	8	1.500 +50%, -30%	8.700	45	1	Common Mode SCF-XV Coils, Nanocrystal Core, Automotive grade, 8 - 11 A			
SCF19XV-100-1R1A009JV	1,000	10	1.000 +50%, -30%	6.030	40	1	Common Mode SCF-XV Coils, Nanocrystal Core, Automotive grade, 8 - 11 A			
SCF25XV-080-1R2A018JV	1,000	8	4.000 ±35%	14.410	40	1	Common Mode SCF-XV Coils, Nanocrystal Core, Automotive grade, 8 - 11 A			
SCF25XV-100-1R3A016JV	1,000	10	3.100 ±35%	10.910	45	1	Common Mode SCF-XV Coils, Nanocrystal Core, Automotive grade, 8 - 11 A			
SCF25XV-110-1R4A013JV	1,000	11	2.100 ±35%	7.720	45	1	Common Mode SCF-XV Coils, Nanocrystal Core, Automotive grade, 8 - 11 A			
SCF29XV-080-1R3A026JV	1,000	8	7.400 +50%, -30%	14.200	40	1	Common Mode SCF-XV Coils, Nanocrystal Core, Automotive grade, 8 - 11 A			
SCF29XV-090-1R4A022JV	1,000	9	5.300 +50%, -30%	10.200	35	1	Common Mode SCF-XV Coils, Nanocrystal Core, Automotive grade, 8 - 11 A			
SCF29XV-110-1R5A019JV	1,000	11	2.200 ±35%	8.000	40	1	Common Mode SCF-XV Coils, Nanocrystal Core, Automotive grade, 8 - 11 A			
SCF19XV-080-1R0A011JH	1,000	8	1.500 +50%, -30%	8.980	45	1	Common Mode SCF-XV Coils, Nanocrystal Core, Automotive grade, 8 - 11 A			
SCF19XV-100-1R1A009JH	1,000	10	1.000 +50%, -30%	6.230	40	1	Common Mode SCF-XV Coils, Nanocrystal Core, Automotive grade, 8 - 11 A			
SCF25XV-080-1R2A018JH	1,000	8	7.900 +50%, -30%	14.700	40	1	Common Mode SCF-XV Coils, Nanocrystal Core, Automotive grade, 8 - 11 A			
SCF25XV-100-1R3A016JH	1,000	10	6.300 +50%, -30%	11.100	45	1	Common Mode SCF-XV Coils, Nanocrystal Core, Automotive grade, 8 - 11 A			
SCF25XV-110-1R4A013JH	1,000	11	4.100 +50%, -30%	7.890	45	1	Common Mode SCF-XV Coils, Nanocrystal Core, Automotive grade, 8 - 11 A			
SCF29XV-080-1R3A026JH	1,000	8	4.150 ±35%	14.200	40	1	Common Mode SCF-XV Coils, Nanocrystal Core, Automotive grade, 8 - 11 A			
SCF29XV-090-1R4A022JH	1,000	9	2.950 ±35%	10.600	35	1	Common Mode SCF-XV Coils, Nanocrystal Core, Automotive grade, 8 - 11 A			
SCF29XV-110-1R5A019JH	1,000	11	2.200 ±35%	8.070	40	1	Common Mode SCF-XV Coils, Nanocrystal Core, Automotive grade, 8 - 11 A			
KEMET Part Number	Rated Voltage AC/DC (V)	Rated Current (A)	Inductance (mH) ±30%	DC Resistance/ Line (mΩ) ±13%	Temperature Rise (K) Maximum	Quantity	Description			

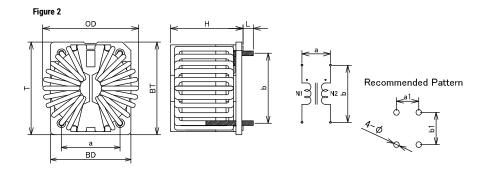
Selection Guide for Nanocrystal SCF-XV Series 8-11 A





Dimensions - Millimeters





Part Name	Dimensions (mm)				Base Dimensions ²		Pin Pitch³		Recommended Hole Pattern ⁴			Figure
	OD (Maximum)	T (Maximum)	H1	L	BD	ВТ	a	b	a 1	b 1	φ	
SCF19XV-JV	27.0	18.4	26.50 +1.0/-0.6	3.50 ±0.5	24.20 ±0.5	17.85 ±0.5	17.0 ±0.5	12.0 ±0.5	17.0	12.0	1.4	
SCF25XV-JV	34.0	26.0	32.50 +1.0/-0.6	3.50 ±0.5	28.20 ±0.5	25.50 ±0.5	20.5 ±0.5	18.5 ±0.5	20.5	18.5	1.4	Fig. 1
SCF29XV-JV	39.0	21.4	36.70 +1.0/-0.6	3.50 ±0.5	30.20 ±0.5	20.85 ±0.5	22.5 ±0.5	13.5 ±0.5	22.5	13.5	1.5	
SCF19XV-JH	27.0	27.0	17.90 +1.0/-0.6	3.50 ±0.5	24.20 ±0.5	26.45 ±0.5	17.0 ±0.5	19.0 ±0.5	17.0	19.0	1.4	
SCF25XV-JH	34.0	33.0	25.50 +1.0/-0.6	3.50 ±0.5	28.20 ±0.5	32.50 ±0.5	20.5 ±0.5	24.5 ±0.5	20.5	24.5	1.5	Fig. 2
SCF29XV-JH	39.0	37.2	20.90 +1.0/-0.6	3.50 ±0.5	30.20 ±0.5	36.70 ±0.5	22.5 ±0.5	28.5 ±0.5	22.5	28.5	1.8	

¹ The lower limit dimension is not 100% inspected in production process.

² The terminal base dimension is not 100% inspected in production process.

³ Inspection by using pin-pitch gauge.

⁴ Inspection by using pin-pitch gauge as shown in Figure 2.

⁵ Values are for reference only, not guaranteed.



KEMET Electronics Corporation Sales Offices

For a complete list of our global sales offices, please visit www.kemet.com/sales.

Disclaimer

YAGEO Corporation and its affiliates do not recommend the use of commercial or automotive grade products for high reliability applications or manned space flight.

All product specifications, statements, information and data (collectively, the "Information") in this datasheet are subject to change. The customer is responsible for checking and verifying the extent to which the Information contained in this publication is applicable to an order at the time the order is placed. All Information given herein is believed to be accurate and reliable, but it is presented without guarantee, warranty, or responsibility of any kind, expressed or implied.

Statements of suitability for certain applications are based on KEMET Electronics Corporation's ("KEMET") knowledge of typical operating conditions for such applications, but are not intended to constitute – and KEMET specifically disclaims – any warranty concerning suitability for a specific customer application or use. The Information is intended for use only by customers who have the requisite experience and capability to determine the correct products for their application. Any technical advice inferred from this Information or otherwise provided by KEMET with reference to the use of KEMET's products is given gratis, and KEMET assumes no obligation or liability for the advice given or results obtained.

Although KEMET designs and manufactures its products to the most stringent quality and safety standards, given the current state of the art, isolated component failures may still occur. Accordingly, customer applications which require a high degree of reliability or safety should employ suitable designs or other safeguards (such as installation of protective circuitry or redundancies) in order to ensure that the failure of an electrical component does not result in a risk of personal injury or property damage.

Although all product-related warnings, cautions and notes must be observed, the customer should not assume that all safety measures are indicated or that other measures may not be required.

When providing KEMET products and technologies contained herein to other countries, the customer must abide by the procedures and provisions stipulated in all applicable export laws and regulations, including without limitation the International Traffic in Arms Regulations (ITAR), the US Export Administration Regulations (EAR) and the Japan Foreign Exchange and Foreign Trade Act.